

#### Public Hospital District No.1: Board of Commissioners Meeting Agenda Wednesday August 23, 2023 | 5:30 PM Arleen Blackburn Conference Room and Zoom Connection

All times listed are approximates and not a true indication of the amount of time to be spent on any area.

				-
I.	Board Education What Boards Need to Know About the New C	MS OAPI Requirement	4:30	Commissioners
II.	Call to Order		5:30	Tom Baranousaks
III.	Pledge of Allegiance		5:30	Tom Baranouskas
IV.	<ul> <li>Consent Agenda</li> <li>All consent agenda items will be approved by the B discussion at the request of a commissioner.</li> <li>Meeting Agenda</li> <li>July 26, 2023 Board Meeting Minutes</li> <li>Policy: Non-Payroll Warrant/EFT Releas</li> <li>Policy: Capital Spending Approval Matrix</li> <li>Policy: Financial Management</li> <li>Previous Month's Warrants Issued:</li> <li>Accounts Payable EFT Transactions:</li> <li>Payroll EFT Transactions:</li> </ul>	e x #10119787 10119963	5:30 of the following individual ite 07/19/2023 – 08/18/20 07/19/2023 – 08/18/20 07/28/2023 – 08/11/20	023 \$ 909,411.85 023 \$ 587,396.15
	<ul> <li>July Bad Debt</li> </ul>	#14370 10040	0112012020 00111120	φ 001,000.00
V.	<b>Community Input</b> Public comments concerning employee performance issues related to specific patients will not be permit meeting. Public comments should be limited to three	ted during this public comment p ee minutes per person.		Commissioners
VI.	Introductions: Reese Bradburn, PA-C & La	uren Liebling, PA-C	5:40	Diane Blake
VII.	Foundation Report		5:50	Foundation Member
VIII.	CM Values		5:55	Diane Blake
IX.	Public Relations Report		6:00	Clint Strand
Х.	Action Items a. MOTION: Approve Credentialing b. MOTION: Approve Resolution 2023-07 S c. MOTION: Approve Resolution 2023-08 S d. MOTION: Approve Resolution 2023-09 S	urplus Refrigerator		Commissioners
XI.	<u>Old Business</u> a. IT Update		6:15	Chad Schmitt
XII.	July Finance Report		6:25	Marianne Vincent
XIII.	Administrator Report		6:40	Diane Blake
XIV.	Board Action Items		6:55	Commissioners
XV.	Meeting Evaluation/Commissioner Comme Roundtable discussion to evaluate meeting topics a		7:00 provement.	Commissioners
XVI.	Executive Session- Potential Litigation RC	W 42.30.110(1)(i)	7:05	Commissioners
XVII.	Adjournment		7:50	Tom Baranouskas

#### **BOARD CALENDAR REMINDERS**

August 30, 2023 September 5, 2023	Staff BBQ Quality Oversight Committee	Cascade Medical Administration Conference Room	11:30 AM 8:00 AM
September 17, 2023 September 18-20, 2023	Jive Time in the Cascades Rural Advocacy Days	Snowy Owl Theater Washington, D.C.	6:00 PM All Day
September 20, 2023	CMF Board Meeting	Arleen Blackburn Conference Room	9:00 AM
September 27, 2023	Board Meeting	Arleen Blackburn Conference Room	5:30 PM
October 12, 2023	Benevolent Night	Wildflour	4:00 PM
October 18, 2023	CMF Board Meeting- Bruce	Arleen Blackburn Conference Room	9:00 AM
October 22-23, 2023	WSHA Annual Meeting	Renton, WA	All Day
October 24, 2023 October 25, 2023	Finance Committee Board Meeting	Administration Conference Room Arleen Blackburn Conference Room	8:00 AM 5:30 PM



## Values

**Commitment** – We demonstrate our pursuit of individual and organizational development by always going above and beyond to find the answer, discover the cause, and advocate the most appropriate course of action.

**Community** – We demonstrate our effectiveness and quality in complete transparency with each other and in line with the values of our medical center.

**Empowerment** – We prove our promise to patients and our dedication to both organization and community through the manner in which we empower each other and carry out each action.

**Integrity** – We set a strong example of behavioral and ethical standards by demonstrating our accountability to patient needs and our devotion to performing alongside one another as we exhibit our high standards each and every day.

**Quality** – We demonstrate an exceptional and enduring commitment to excellence. We are devoted to processes and systems that align our actions to excellence, compassion and effectiveness on a daily basis.

**Respect** – We embrace equality on a daily basis through positive, personal interactions and recognize the unique value within each of our colleagues, patients, and ourselves.

**Transparency** – We demonstrate complete openness by providing clear, timely and trusted information that shapes the health, safety, well-being and stability of each other and our community.

## AGENDA / PACKET EXPLANATION

For Meeting on August 23, 2023

**REMINDER:** A webinar will be available at 4:30 for group viewing for those Commissioners who wish to join. The topic relates to new Board requirements regarding hospital quality oversight.

Below is an explanation of agenda items for the upcoming Board meeting for which you may find pre-explanation helpful.

- Consent Agenda The three policies included in the consent agenda have been reviewed by the Finance Committee, who recommends them to the full Board for approval. Also, please feel free to connect with Marianne or Diane with any questions in advance of Wednesday's meeting and / or pull individual warrants or other items from the consent agenda at the meeting, should you wish to discuss.
- Introduction of Lauren Liebling and Reese Bradburn Lauren Liebling and Reese Bradburn, our two new Physician Assistant hospitalist/clinic walk-in providers, have been working with us since the last week of June/first week of July. We're excited to introduce them during the board meeting.
- Action Items
  - Credentialing Included in your packet is a list of providers ready to be considered for approval.
  - Surplus Resolutions Included in your packet are three resolutions for you to consider which would allow us to surplus old, no longer used equipment. As a reminder, for asset-tagged capital items, we are required to receive board approval prior to disposal.
- Old Business
  - IT Update No documents are included in your packet for this topic. Chad Schmitt, VFCIO, will provide an update on ongoing technology work.
- July Finance Report Included in your packet are the July financials, to support Marianne's report.

#### **Further Notes**

• As you review your packet, please be thinking about strategic questions and ways to engage in strategic discussion as we move through the meeting.



## Minutes of the Board of Commissioners Meeting Chelan County Public Hospital District No. 1 Arleen Blackburn Conference Room & Video Conference Connection July 26, 2023

- Present:Tom Baranouskas, Board President; Bruce Williams, Vice President; Diane Blake, Chief<br/>Executive Officer; Marianne Vincent, Chief Financial Officer; Melissa Grimm, Chief Human<br/>Resources Officer; Clint Strand, Director of Public Relations; Megan Baker, Executive Assistant<br/>Via Zoom: Gustavo Montoya, Commissioner; Jessica Kendall, Commissioner; Chad Schmitt,<br/>Virtual Fractional Chief Information Officer; Clint Strand, Director of Public Relations
- Excused: Mall Boyd, Secretary; Pat Songer, Chief Operations Officer
- Guests: Lauren Kendall, CM Physician; Whitney Lak, Clinic Director; Deb Williams, Clinic Consultant; Natasha Piestrup, Director of Nursing; Shannon Keller, CMF Board Chair; Karl Kranz, CM Free Clinic

Via Zoom: Mary Morse, Patient Services Representative; Duane Goehner, Community Member

Topics	Actions/Discussions		
Call to Order	• President Tom Baranouskas called the meeting to order at 5:31 pm. Tom then led the pledge of allegiance.		
Consent Agenda	<ul> <li>Tom moved to approve consent the agenda.</li> <li>Bruce seconded the motion and the commissioners unanimously approved.</li> </ul>		
Motion: Approve Credentialing			
Team-based Care Update	Gustavo seconded the motion and the commissioners unanimousl		

	<ul> <li>TBC allows for better patient access and communication, and closer contact with support staff.</li> </ul>		
	<ul> <li>Whitney</li> <li>Utilizing staff to the top of their licensure and working together as a group to create workflows and standardize processes has been enjoyable and exciting.</li> </ul>		
	She will continue to work toward recruitment and retention.		
	Questions from Commissioners: What are the challenges of implementing this work?		
	<ul> <li>Standardizing processes which will not impede provider practice style or patient relationships.</li> </ul>		
	What's coming up next for this project?		
	Ensuring operational workflows are dialed in		
	<ul> <li>Staff training to dial in speed and efficiency</li> </ul>		
	Utilizing hospitalists in the clinic		
	Growing capacity and patient access		
	How are we going to notify CM patients and community about TBC?		
	<ul> <li>Deb does not recommend a formal communication ahead of time because it can be confusing. She encourages patients to move through awareness by experiencing care at CM.</li> <li>CM staff, employees, and commissioners can help spread the word about TBC.</li> </ul>		
	Jessica commended Cascade Medical leadership for bringing in an outside consultant to help facilitate and implement this work.		
Community Input	<ul> <li>Karl Kranz gave tremendous praise for team-based care work and Whitney's leadership. He is excited about the project and glad it is moving forward.</li> </ul>		
Foundation Report	Shannon Keller, CM Foundation Chair, provided the Foundation Report.		
	<ul> <li>CMF has a new board member, Aileen Jost. She and her husband are owners of 509 Spirits and live in Plain. The group is always open to recruiting new members.</li> </ul>		
	<ul> <li>The foundation hosted their annual golf tournament on June 19, 2023. The group cleared \$46,000, their highest funded event ever.</li> <li>Benevolent Night: Plain Cellars evening yielded \$3,600.</li> </ul>		
	<ul> <li>Jive Time in the Cascades: September 17<sup>th</sup> at Snowy Owl Theater.</li> </ul>		
CM Values	<ul> <li>Diane Blake provided the CM Values report.</li> </ul>		
	The ED staff searched throughout the valley to transfer a medication		
	to a different pharmacy that could get it filled. Kudos to Jonah and Sarah who reflected our shared values of community, commitment, and quality.		
Public Relations Report	Clint Strand provided the Public Relations Report.		
	<ul> <li>Next week, providers will have new headshots and action shots for a full photographic refresh.</li> </ul>		
	<ul> <li>Clint developed a sign to clarify CM's impartiality to candidates</li> </ul>		
	which was an effort to address political signs near CM property. As a public hospital district, CM does not endorse any political		
	<ul> <li>candidates.</li> <li>The successful 2022 audit, Dr. Wefel, Dr. Gentles' service dog, and team-based care are all articles in progress.</li> </ul>		

	Clint is working on signage for the mobile clinic with Gustavo who is		
	Clint is working on signage for the mobile clinic with Gustavo who is		
	<ul> <li>leading the connection to the Latinx community.</li> <li>The new website will be available in Spanish and is anticipated to</li> </ul>		
	The new website will be available in Spanish and is anticipated to		
	launch at the end of August.		
Old Business	IT Update		
	Chad Schmitt presented the IT Update		
	<ul> <li>The department is working through several infrastructure projects.</li> </ul>		
	<ul> <li>There are cybersecurity changes occurring at the federal</li> </ul>		
	level.		
	• The leadership team is supportive of recommended security		
	investments.		
	Request for Public Records		
	Diane Blake & Megan Baker provided the Requests for Public Records Update		
	<ul> <li>This agenda item was prompted by questions from the</li> </ul>		
	commissioners.		
	<ul> <li>Diane reviewed the process of responding to a request for</li> </ul>		
	public records which includes providing an		
	acknowledgement of communication within five business		
	days of receipt.		
	<ul> <li>It's common for most agencies to take time beyond those</li> </ul>		
	five days to respond. A response may include clarifying the		
	request, locate and assemble records, perform redactions or		
	exemptions when necessary, and to notify third parties of		
	records that pertain to them.		
	<ul> <li>CM has traditionally utilized legal counsel to support and mide internel to any members through a method.</li> </ul>		
	guide internal team members through complex requests or		
	those that necessitate legal citations or exemption statutes.		
	<ul> <li>In our policy, we have a mechanism to recover some costs,</li> </ul>		
	but public agencies are limited in their ability to charge		
	requestors.		
	<ul> <li>Megan's duties include executive assistant responsibilities,</li> </ul>		
	provider scheduling, managing public records, and		
	supporting the medical staff (providers).		
	<ul> <li>Non-financial impacts of high volumes of requests:</li> <li>Delays in task completion</li> </ul>		
	<ul> <li>Delays in task completion</li> <li>Losing the opportunity to utilize Megan other spaces</li> </ul>		
	<ul> <li>Losing the opportunity to utilize Megan other spaces</li> <li>The morale cost of regularly being bombarded with</li> </ul>		
	disrespect and condescension is at a point of		
	wearing Megan down.		
	<ul> <li>Historically the public records officer has always fallen within</li> </ul>		
	the executive assistant duties. However, the volumes of		
	requests have never been this high. The group was left to		
	consider an FTE to manage requests for public records.		
	Q2 Dashboard Review		
	<ul> <li>Diane Blake led the Q2 Dashboard Review.</li> </ul>		
	<ul> <li>Patient and Family Centered Care</li> </ul>		
	the Patient Family Advisory Council (PFAC) off the ground.		
	<ul> <li>(On Track) Team-based care is a big lift and Diane</li> <li>expressed gratitude for Deb and Whitney's work</li> </ul>		
	<ul> <li>expressed gratitude for Deb and Whitney's work.</li> <li>(On Track) Hospitalist long-term back up coverage is</li> </ul>		
	<ul> <li>(On Track) Hospitalist long-term back up coverage is behind schedule. Great teamwork of the Medical Staff to</li> </ul>		

back on track.         Financial Stewardship         • (Below Target) CM is purposefully behind on Mobile Integrated Health due to the recent grant ward. We want to be intentional with how we plan to allocate recently received grant funds.         • (On Track) with service line expansion strategies.         • (On Track) with revenue cycle improvement implementation.         • Our People         • (On Track) developing and implementing a Living Well Program. About 35 people, composed into 8 groups, are engaged in this project.         • (On Track) containing to develop leaders.         • (On Track) retaining team by supporting growth and career development.         • Community Connections         • (CationAlt Risk) communicating and engaging to build trust in traditionally underrepresented communities.         • Ch is slightly behind. but work back on track.         • We are grateful that the board supports our meaningful work which eases staff stress. Change for the sake of change can cause burnout. However, meaningful change is energizing and connects with and aligns to our values.         New Business       • WSHA Conference Discussion         • Jessica       • Commissioners, were asked to consider the following:         • How do we better serve vulnerable populations?         • How do we better serve vulnerable populations		
<ul> <li>Financial Stewardship         <ul> <li>(Below Target) CM is purposefully behind on Mobile integrated Health due to the recent grant award. We want to be intentional with how we plan to allocate recently received grant funds.</li> <li>(On Track) with service line expansion strategies.</li> <li>(On Track) developing and implementing a Living Well Program. About 35 people, composed into 8 groups, are engaged in this project.</li> <li>(On Track) continuing to develop leaders.</li> <li>(On Track) with service line expansion strategies.</li> <li>(On Track) continuing to develop leaders.</li> <li>(On Track) continuing to develop leaders.</li> <li>(On Track) continuing to develop leaders.</li> <li>(On Track) continuing to the start of the start are not in the roon?</li> <li>How do we continue</li></ul></li></ul>		recognize and support the change in coverage. It is now
• (Below Target) CM is purposefully behind on Mobile intentional with due to the recent grant award. We want to be intentional with how we plan to allocate recently received grant funds.           • (On Track) with revenue cycle improvement implementation.           • Our People           • (On Track) developing and implementing a Living Well Program. About 35 people, composed into 8 groups, are engaged in this project.           • (On Track) continuing to develop leaders.           • (On Track) retaining team by supporting growth and career development.           • (Con Track) continuing to develop leaders.           • (On Track) containing to develop leaders.           • (On Track) retaining team by supporting growth and career development.           • Community Connections           • (Caution/At Risk) communicating and engaging to build trust in traditionally underrepresented communities.           • CM is slightly behind, but work is in progress and Diane is confident we will get that work back on track.           • We are grateful that the board supports our meaningful work which eases staff stress. Change for the sake of change can cause burnout. However, meaningful change is energizing and connects with and aligns to our values.           • Wesha Conference Discussion         Jessica           • Commi		
Integrated Health due to the recent grant award. We want to be intentional with how we plan to allocate recently received grant funds. <ul> <li>(On Track) with service line expansion strategies.</li> <li>(On Track) with revenue cycle improvement implementation.</li> <li>Our People</li> <li>(On Track) developing and implementing a Living Well Program. About 35 people, composed into 8 groups, are engaged in this project.</li> <li>(On Track) continuing to develop leaders.</li> <li>(On Track) with service line expansion strategies.</li> <li>(On Track) relating team by supporting growth and career development.</li> </ul> <li>Community Connections         <ul> <li>(CautionArt Risk) communicating and engaging to build trust in traditionally underrepresented communities.</li> <li>(CM is slightly behind, but work is in progress and Diane is confident we will get that work back on track.</li> </ul> </li> <li>We are grateful that the board supports our meaningful work which eases staff stress. Change for the sake of change can cause burnout. However, meaningful change is energizing and connects with and aligns to our values.</li> <li>WSHA Conference Discussion         <ul> <li>Jessica</li> <li>Commissioners, were asked to consider the following:</li> <li>How do you create a work environment where people feel heard and valued ard al as ense of belonging?</li> <li>How do we continue to lift the voices of folks that are not in the room?</li> <li>CM is exempt from tracking community benefit dollars as a public entity.</li> <li>18% of hospital CEOs nationwide have turned over since July 2022. In Rural Critical Access Hospitals in WA, 22% of CEOs have turned over.</li> <li>Diane                   A conference session focused on healthcare chall</li></ul></li>		<u>Financial Stewardship</u>
Integrated Health due to the recent grant award. We want to be intentional with how we plan to allocate recently received grant funds. <ul> <li>(On Track) with service line expansion strategies.</li> <li>(On Track) with revenue cycle improvement implementation.</li> <li>Our People</li> <li>(On Track) developing and implementing a Living Well Program. About 35 people, composed into 8 groups, are engaged in this project.</li> <li>(On Track) continuing to develop leaders.</li> <li>(On Track) with service line expansion strategies.</li> <li>(On Track) relating team by supporting growth and career development.</li> </ul> <li>Community Connections         <ul> <li>(CautionArt Risk) communicating and engaging to build trust in traditionally underrepresented communities.</li> <li>(CM is slightly behind, but work is in progress and Diane is confident we will get that work back on track.</li> </ul> </li> <li>We are grateful that the board supports our meaningful work which eases staff stress. Change for the sake of change can cause burnout. However, meaningful change is energizing and connects with and aligns to our values.</li> <li>WSHA Conference Discussion         <ul> <li>Jessica</li> <li>Commissioners, were asked to consider the following:</li> <li>How do you create a work environment where people feel heard and valued ard al as ense of belonging?</li> <li>How do we continue to lift the voices of folks that are not in the room?</li> <li>CM is exempt from tracking community benefit dollars as a public entity.</li> <li>18% of hospital CEOs nationwide have turned over since July 2022. In Rural Critical Access Hospitals in WA, 22% of CEOs have turned over.</li> <li>Diane                   A conference session focused on healthcare chall</li></ul></li>		<ul> <li>(Below Target) CM is purposefully behind on Mobile</li> </ul>
be intentional with how we plan to allocate recently received grant funds.         0       (On Track) with service line expansion strategies.         0       (On Track) with revenue cycle improvement implementation.         0       Our People         0       (On Track) developing and implementing a Living Well Program. About 35 people, composed into 8 groups, are engaged in this project.         0       (On Track) retaining team by supporting growth and career development.         0       (On Track) retaining team by supporting growth and career development.         0       (On Track) containing to develop leaders.         0       (On Track) containing to develop leaders.         0       (On Track) containing to develop leaders.         0       (On Track) retaining team by supporting growth and career development.         0       Community Connections         0       (Can track) retaining team by supporting growth and career development.         0       (Can track) retaining team by supporting growth and career development.         0       (Can track) retaining team by supporting growth and career development.         0       (Can track) retaining team by supporting growth and career development.         0       (Contrack) retaining team by supports our meaningful work which eases staft stress. Change for the sake of change can cause burnout. However, meaningful work which eases staft stress. Change for the sake of change can cause		
grant funds.       0         0       (On Track) with service line expansion strategies.         0       (On Track) with revenue cycle improvement implementation.         0ur People       0         0       (On Track) developing and implementing a Living Well Program. About 35 people, composed into 8 groups, are engaged in this project.         0       (On Track) continuing to develop leaders.         0       (On Track) track) continuing to develop leaders.         0       (On Track) track) continuing to develop leaders.         0       (Caution/At Risk) communicating and engaging to build trust in traditionally underrepresented communities.         0       Caution/At Risk) communicating and engaging to build trust in traditionally underrepresented communities.         0       Cammunity Connections         0       (Caution/At Risk) communicating and engaging to build trust in traditionally underrepresented communities.         0       We are grateful that the board supports our meaningful work which eases staff stress. Change for the sake of change can cause burnout. However, meaningful change is energizing and connects with and aligns to our values.         New Business       •       WSHA Conference Discussion         •       Jessica       •         0       Commissioners, were asked to consider the following:         •       How do we continue to lift the voices of folks that are not in the room?		
• On Track) with service line expansion strategies.         • On Track) with revenue cycle improvement implementation.         • Our People         • On Track) developing and implementing a Living Well Program. About 35 people, composed into 8 groups, are engaged in this project.         • On Track) retaining team by supporting growth and career development.         • Community Connections         • (CautionAl Risk) communicating and engaging to build trust in traditionally underrepresented communities.         • CM is slightly behind, but work is in progress and Diane is confident we will get that work back on track.         • We are grateful that the board supports our meaningful work which eases staff stress. Change for the sake of change can cause burnout. However, meaningful change is energizing and connects with and aligns to our values.         • WSHA Conference Discussion         • Jessica         • Commissioners, were asked to consider the following:         • How do we better serve vulnerable populations?         • How do we continue to lift the voices of folks that are not in the room?         • CK is exempt from tracking community benefit dollars as a public entity.         • 18% of hospital CEOs nationwide have turned over since Juby 2022. In Rural Critical Access Hospitals in WA, 22% of CEOs have turned over.         • Diane       • A conference session focused on healthcare challenges in rural communities. They offered transparency and perception management as tools for leaders. Transparency includes being open about what what's going on, including		
• (On Track) with revenue cycle improvement implementation.         • Our People         • (On Track) developing and implementing a Living Well Program. About 35 people, composed into 8 groups, are engaged in this project.         • (On Track) retaining team by supporting growth and career development.         • Community Connections         • (CautionAt Risk) communicating and engaging to build trust in traditionally underrepresented communities.         • Community Connections         • (CautionAt Risk) communicating and engaging to build trust in traditionally underrepresented communities.         • Oth s slightly behind, but work is in progress and Diane is confident we will get that work back on track.         • We are grateful that the board supports our meaningful work which eases staff stress. Change for the sake of change can cause burnout. However, meaningful change is energizing and connects with and aligns to our values.         New Business       • WSHA Conference Discussion         • Jessica       • Community of weaked to consider the following:         • How do you create a work environment where people feel heard and valued and a sense of belonging?         • How do we better serve vulnerable populations?         • How do we continue to lift the voices of folks that are not in the room?         • CM is exempt from tracking community benefit dollars as a public entity.         • 18% of hospital CEOs nationwide have turned over since July 2022. In Rural Critical Access Hospitats in WA, 22% of CEOs have turned over.		
implementation.         • Our People         • On Track) developing and implementing a Living Well Program. About 35 people, composed into 8 groups, are engaged in this project.         • (On Track) continuing to develop leaders.         • (On Track) retaining team by supporting growth and career development.         • Community Connections         • (Caution/At Risk) communicating and engaging to build trust in traditionally underrepresented communities.         • CM is slightly behind, but work is in progress and Diane is confident we will get that work back on track.         • We are grateful that the board supports our meaningful work which eases staff stress. Change for the sake of change can cause burmout. However, meaningful change is energizing and connects with and aligns to our values.         New Business       • WSHA Conference Discussion         • Jessica       • Commissioners, were asked to consider the following:         • How do you create a work environment where people feel heard and valued and a sense of belonging?         • How do we continue to lift the voices of folks that are not in the room?         • CM is exempt from tracking community benefit dollars as a public entity.         • 18% of hospital CEOs nationwide have turned over since July 2022. In Rural Critical Access Hospitals in WA, 22% of CEOs have turned over.         • Diane       • A conference session focused on healthcare challenges in rural communities. They offered transparency and perception management as tools for leaders. Transparency includes being open about what wata's going on,		
<ul> <li>Our People         <ul> <li>(On Track) developing and implementing a Living Well Program. About 35 people, composed into 8 groups, are engaged in this project.</li> <li>(On Track) continuing to develop leaders.</li> <li>(On Track) retaining team by supporting growth and career development.</li> </ul> </li> <li>Community Connections         <ul> <li>(Caution/At Risk) communicating and engaging to build trust in traditionally underrepresented communities.</li> <li>(CM is slightly behind, but work is in progress and Diane is confident we will get that work back on track.</li> <li>We are grateful that the board supports our meaningful work which eases staff stress. Change for the sake of change can cause burnout. However, meaningful change is energizing and connects with and aligns to our values.</li> </ul> </li> <li>New Business         <ul> <li>WSHA Conference Discussion</li> <li>Jessica</li> <li>Commissioners, were asked to consider the following:</li> <li>How do you create a work environment where people feel heard and valued and a sense of belonging?</li> <li>How do we continue to lift the voices of folks that are not in the room?</li> <li>CM is evernpt from tracking community benefit dollars as a public entity.</li> <li>18% of hospital CEOs nationwide have turned over since July 2022. In Rural Critical Access Hospitals in WA, 22% of CEOs have turned over.</li> <li>Diane</li> <li>A conference session focused on healthcare challenges in rural communities. They offered transparency and perception management as tools for leaders. Transparency includes being open about what what's going on, including the management of issues that bring challenges. This allowed employees to have a more accurate view of what was happening. Perception includes considering whether there are opoptrunities to adjust</li></ul></li></ul>		
• (On Track) developing and implementing a Living Well Program. About 35 people, composed into 8 groups, are engaged in this project.         • (On Track) continuing to develop leaders.         • (On Track) retaining team by supporting growth and career development.         • (Caution14 Risk) communicating and engaging to build trust in traditionally underrepresented communities.         • O (M is slightly behind, but work is in progress and Diane is confident we will get that work back on track.         • We are grateful that the board supports our meaningful work which eases staff stress. Change for the sake of change can cause burnout. However, meaningful change is energizing and connects with and aligns to our values.         • WSHA Conference Discussion         • Jessica         • Commissioners, were asked to consider the following: • How do you create a work environment where people feel heard and valued and a sense of belonging?         • How do we continue to lift the voices of folks that are not in the room?         • Cl is exempt from tracking community benefit dollars as a public entity.         • 18% of hospital CEOs nationwide have turned over since July 2022. In Rural Critical Access Hospitals in WA, 22% of CEOs have turned over.         • Diane       • A conference session focused on healthcare challenges in rural communities. They offered transparency and perception management as tools for leaders. Transparency includes being open about what what's going on, including the management of issues that bring challenges. This allowed employees to have a more accurate view of what was happening. Perception includes considering whether there are oportunities		•
Program. About 35 people, composed into 8 groups, are engaged in this project.       0         On Track) continuing to develop leaders.       (On Track) retaining team by supporting growth and career development.         Community Connections       0         (Caution/At Risk) communicating and engaging to build trust in traditionally underrepresented communities.         (D Track) retaining team by supporting growth and career development.         (Caution/At Risk) communicating and engaging to build trust in traditionally underrepresented communities.         (CM is slightly behind, but work is in progress and Diane is confident we will get that work back on track.         (We are grateful that the board supports our meaningful work which eases staff stress. Change for the sake of change can cause burnout. However, meaningful change is energizing and connects with and aligns to our values.         New Business       •         WSHA Conference Discussion       •         Jessica       •         •       Commute our values.         •       How do you create a work environment where people feel heard and valued and a sense of belonging?         •       How do we continue to lift the voices of folks that are not in the room?         •       How do we continue to lift the voices of folks that are not in the room?         •       How do we continue to lift the voices of folks that are not in the room?         •       How do we coutinue to lift the voices of folks that are no		
engaged in this project.         o       (On Track) continuing to develop leaders.         o       (On Track) retaining team by supporting growth and career development.         •       Community Connections         •       (Caution/At Risk) communicating and engaging to build trust in traditionally underrepresented communities.         •       (Caution/At Risk) communicating and engaging to build trust in traditionally underrepresented communities.         •       OM is slightly behind, but work is in progress and Diane is confident we will get that work back on track.         •       We are grateful that the board supports our meaningful work which eases staff stress. Change for the sake of change can cause burnout. However, meaningful change is energizing and connects with and aligns to our values.         New Business       •       WSHA Conference Discussion         •       Jessica       •         •       Commissioners, were asked to consider the following:         •       How do we better serve vulnerable populations?         •       How do we continue to lift the voices of folks that are not in the room?         •       CEOs have turned over.         •       18% of hospital CEOs nationwide have turned over since July 2022. In Rural Critical Access Hospitals in WA, 22% of CEOs have turned over.         •       Diane       •         •       A conference session focused on healthcare challenges in rura		
<ul> <li>O Track) continuing to develop leaders.</li> <li>O Track) retaining team by supporting growth and career development.</li> <li>Community Connections         <ul> <li>Caution/At Risk) communicating and engaging to build trust in traditionally underrepresented communities.</li> <li>CM is slightly behind, but work is in progress and Diane is confident we will get that work back on track.</li> </ul> </li> <li>We are grateful that the board supports our meaningful work which eases staff stress. Change for the sake of change can cause burnout. However, meaningful change is energizing and connects with and aligns to our values.</li> <li>WSHA Conference Discussion         <ul> <li>Jessica</li> <li>Commissioners, were asked to consider the following:</li> <li>How do you create a work environment where people feel heard and valued and a sense of belonging?</li> <li>How do we better serve vulnerable populations?</li> <li>How do we continue to lift the voices of folks that are not in the room?</li> <li>CM is exempt from tracking community benefit dollars as a public entity.</li> <li>18% of hospital CEOs nationwide have turned over since July 2022. In Rural Critical Access Hospitals in WA, 22% of CEOs have turned over.</li> </ul> </li> <li>Diane         <ul> <li>A conference session focused on healthcare challenges in rural communities. They offered transparency and perception management as tools for leaders. Transparency includes being open about what what sging on, including the management of issues that bring challenges. This allowed employees to have a more accurate view of what was happening. Perception includes considering whether there are opportunities to adjust how and what we communicate to ensure ream members have the right and enough information to understand realities in their workplace.</li> </ul> </li> </ul>		
<ul> <li>(On Track) retaining team by supporting growth and career development.</li> <li>Community Connections         <ul> <li>(Caution/At Risk) communicating and engaging to build trust in traditionally underrepresented communities.</li> <li>CM is slightly behind, but work is in progress and Diane is confident we will get that work back on track.</li> <li>We are grateful that the board supports our meaningful work which eases staff stress. Change for the sake of change can cause burnout. However, meaningful change is energizing and connects with and aligns to our values.</li> </ul> </li> <li>We Business         <ul> <li>WSHA Conference Discussion</li> <li>Jessica</li> <li>Commissioners, were asked to consider the following: How do you create a work environment where people feel heard and valued and a sense of belonging?</li> <li>How do we continue to lift the voices of folks that are not in the room?</li> <li>CM is exempt from tracking community benefit dollars as a public entity.</li> <li>18% of hospital CEOs nationwide have turned over since July 2022. In Rural Critical Access Hospitals in WA, 22% of CEOs have turned over.</li> </ul> </li> <li>Diane         <ul> <li>A conference session focused on healthcare challenges in rural communities. They offered transparency and perception management as tools for leaders. Transparency includes being open about what what's going on, including the management of issues that bring challenges. This allowed employees to have a more accurate view of what was happening. Perception includes considering whether there are opportunities to adjust how and what we communicate to ensure ream members have the right and enough information to understand realities in their workplace.</li> </ul> </li> </ul>		
development.         • Community Connections         • (Caution/At Risk) communicating and engaging to build trust in traditionally underrepresented communities.         • CM is slightly behind, but work is in progress and Diane is confident we will get that work back on track.         • We are grateful that the board supports our meaningful work which eases staff stress. Change for the sake of change can cause burnout. Howver, meaningful change is energizing and connects with and aligns to our values.         New Business       • WSHA Conference Discussion         • Jessica       • Commissioners, were asked to consider the following:         • How do you create a work environment where people feel heard and valued and a sense of belonging?         • How do we better serve vulnerable populations?         • How do we continue to lift the voices of folks that are not in the room?         • CM is exempt from tracking community benefit dollars as a public entity.         • 18% of hospital CEOs nationwide have turned over since July 2022. In Rural Critical Access Hospitals in WA, 22% of CEOs have turned over.         • Diane       • A conference session focused on healthcare challenges in rural communities. They offered transparency and perception management as tools for leaders. Transparency includes being open about what what's going on, including the management of issues that bring challenges. This allowed employees to have a more accurate view of what was happening. Perception includes considering whether there are opportunities to adjust how and what we communicate to ensure ream members have the right and enough information to understand realities		
<ul> <li>Community Connections         <ul> <li>(Caution/At Risk) communicating and engaging to build trust in traditionally underrepresented communities.</li> <li>CM is slightly behind, but work is in progress and Diane is confident we will get that work back on track.</li> <li>We are grateful that the board supports our meaningful work which eases staff stress. Change for the sake of change can cause burnout. However, meaningful change is energizing and connects with and aligns to our values.</li> </ul> </li> <li>New Business         <ul> <li>WSHA Conference Discussion</li> <li>Jessica</li> <li>Commissioners, were asked to consider the following:</li> <li>How do you create a work environment where people feel heard and valued and a sense of belonging?</li> <li>How do we continue to lift the voices of folks that are not in the room?</li> <li>CM is exempt from tracking community benefit dollars as a public entity.</li> <li>18% of hospital CEOs nationwide have turned over since July 2022. In Rural Critical Access Hospitals in WA, 22% of CEOs have turned over.</li> </ul> </li> <li>Diane         <ul> <li>A conference session focused on healthcare challenges in rural communities. They offered transparency and perception management as tools for leaders. Transparency includes being open about what what's going on, including the management of issues that bring challenges. This allowed employees to have a more accurate view of what was happening. Perception includes considering whether there are opportunities to adjust how and what we communicate to ensure ream members have the right and enough information to understand realities in their workplace.</li> </ul> </li> </ul>		
<ul> <li>(Caution/At Risk) communicating and engaging to build trust in traditionally underrepresented communities.</li> <li>CM is slightly behind, but work is in progress and Diane is confident we will get that work back on track.</li> <li>We are grateful that the board supports our meaningful work which eases staff stress. Change for the sake of change can cause burnout. However, meaningful change is energizing and connects with and aligns to our values.</li> <li>WSHA Conference Discussion         <ul> <li>Jessica</li> <li>Commissioners, were asked to consider the following:</li> <li>How do you create a work environment where people feel heard and valued and a sense of belonging?</li> <li>How do we better serve vulnerable populations?</li> <li>How do we continue to lift the voices of folks that are not in the room?</li> <li>CM is exempt from tracking community benefit dollars as a public entity.</li> <li>18% of hospital CEOs nationwide have turned over since July 2022. In Rural Critical Access Hospitals in WA, 22% of CEOs have turned over.</li> <li>Diane</li> <li>A conference session focused on healthcare challenges in rural communities. They offered transparency and perception management as tools for leaders. Transparency includes being open about what what's going on, including the management of issues that bring challenges. This allowed employees to have a more accurate view of what was happening. Perception includes considering whether there are opportunities to adjust how and what we communicate to ensure ream members have the right and enough information to understand realities in their workplace.</li> </ul> </li> </ul>		•
trust in traditionally underrepresented communities.         CM is slightly behind, but work is in progress and Diane is confident we will get that work back on track.         We are grateful that the board supports our meaningful work which eases staff stress. Change for the sake of change can cause burnout. However, meaningful change is energizing and connects with and aligns to our values.         New Business       • WSHA Conference Discussion         • Jessica       • Commissioners, were asked to consider the following:         • How do you create a work environment where people feel heard and valued and a sense of belonging?         • How do we continue to lift the voices of folks that are not in the room?         • CM is exempt from tracking community benefit dollars as a public entity.         • 18% of hospital CEOs nationwide have turned over since July 2022. In Rural Critical Access Hospitals in WA, 22% of CEOs have turned over.         • Diane       • A conference session focused on healthcare challenges in rural communities. They offered transparency and perception management as tools for leaders. Transparency includes being open about what what's going on, including the management of issues that bring challenges. This allowed employees to have a more accurate view of what was happening. Perception includes considering whether there are opportunities to adjust how and what we communicate to ensure ream members have the right and enough information to understand realities in their workplace.		
<ul> <li>CM is slightly behind, but work is in progress and Diane is confident we will get that work back on track.</li> <li>We are grateful that the board supports our meaningful work which eases staff stress. Change for the sake of change can cause burnout. However, meaningful change is energizing and connects with and aligns to our values.</li> <li>WSHA Conference Discussion</li> <li>Jessica         <ul> <li>Commissioners, were asked to consider the following:</li> <li>How do you create a work environment where people feel heard and valued and a sense of belonging?</li> <li>How do we better serve vulnerable populations?</li> <li>How do we continue to lift the voices of folks that are not in the room?</li> <li>CM is exempt from tracking community benefit dollars as a public entity.</li> <li>18% of hospital CEOs nationwide have turned over since July 2022. In Rural Critical Access Hospitals in WA, 22% of CEOs have turned over.</li> </ul> </li> <li>Diane         <ul> <li>A conference session focused on healthcare challenges in rural communities. They offered transparency and perception management as tools for leaders. Transparency includes being open about what what's going on, including the management of issues that bring challenges. This allowed employees to have a more accurate view of what was happening. Perception includes considering whether there are opportunities to adjust how and what we communicate to ensure ream members have the right and enough information to understand realities in their workplace.</li> </ul></li></ul>		<ul> <li>(Caution/At Risk) communicating and engaging to build</li> </ul>
<ul> <li>confident we will get that work back on frack.</li> <li>We are grateful that the board supports our meaningful work which eases staff stress. Change for the sake of change can cause burnout. However, meaningful change is energizing and connects with and aligns to our values.</li> <li>WSHA Conference Discussion         <ul> <li>USSICA</li> <li>Commissioners, were asked to consider the following:</li> <li>How do you create a work environment where people feel heard and valued and a sense of belonging?</li> <li>How do we better serve vulnerable populations?</li> <li>How do we continue to lift the voices of folks that are not in the room?</li> <li>CM is exempt from tracking community benefit dollars as a public entity.</li> <li>18% of hospital CEOs nationwide have turned over since July 2022. In Rural Critical Access Hospitals in WA, 22% of CEOs have turned over.</li> </ul> </li> <li>Diane         <ul> <li>A conference session focused on healthcare challenges in rural communities. They offered transparency and perception management as tools for leaders. Transparency includes being open about what what's going on, including the management of issues that bring challenges. This allowed employees to have a more accurate view of what was happening. Perception includes considering whether there are opportunities to adjust how and what we communicate to ensure ream members have the right and enough information to understand realities in their workplace.</li> </ul></li></ul>		trust in traditionally underrepresented communities.
<ul> <li>confident we will get that work back on frack.</li> <li>We are grateful that the board supports our meaningful work which eases staff stress. Change for the sake of change can cause burnout. However, meaningful change is energizing and connects with and aligns to our values.</li> <li>WSHA Conference Discussion         <ul> <li>USSICA</li> <li>Commissioners, were asked to consider the following:</li> <li>How do you create a work environment where people feel heard and valued and a sense of belonging?</li> <li>How do we better serve vulnerable populations?</li> <li>How do we continue to lift the voices of folks that are not in the room?</li> <li>CM is exempt from tracking community benefit dollars as a public entity.</li> <li>18% of hospital CEOs nationwide have turned over since July 2022. In Rural Critical Access Hospitals in WA, 22% of CEOs have turned over.</li> </ul> </li> <li>Diane         <ul> <li>A conference session focused on healthcare challenges in rural communities. They offered transparency and perception management as tools for leaders. Transparency includes being open about what what's going on, including the management of issues that bring challenges. This allowed employees to have a more accurate view of what was happening. Perception includes considering whether there are opportunities to adjust how and what we communicate to ensure ream members have the right and enough information to understand realities in their workplace.</li> </ul></li></ul>		<ul> <li>CM is slightly behind, but work is in progress and Diane is</li> </ul>
<ul> <li>eases staff stress. Change for the sake of change can cause burnout. However, meaningful change is energizing and connects with and aligns to our values.</li> <li>WSHA Conference Discussion         <ul> <li>USER</li> <li>Commissioners, were asked to consider the following:                 <ul></ul></li></ul></li></ul>		confident we will get that work back on track.
burnout. However, meaningful change is energizing and connects with and aligns to our values.         New Business       • WSHA Conference Discussion         • Jessica       • Commissioners, were asked to consider the following:         • How do you create a work environment where people feel heard and valued and a sense of belonging?       • How do we continue to lift the voices of folks that are not in the room?         • CM is exempt from tracking community benefit dollars as a public entity.       • 18% of hospital CEOs nationwide have turned over since July 2022. In Rural Critical Access Hospitals in WA, 22% of CEOs have turned over.         • Diane       • A conference session focused on healthcare challenges in rural communities. They offered transparency and perception management as tools for leaders. Transparency includes being open about what what's going on, including the management of issues that bring challenges. This allowed employees to have a more accurate view of what was happening. Perception includes considering whether there are opportunities to adjust how and what we communicate to ensure ream members have the right and enough information to understand realities in their workplace.		• We are grateful that the board supports our meaningful work which
burnout. However, meaningful change is energizing and connects with and aligns to our values.         New Business       • WSHA Conference Discussion         • Jessica       • Commissioners, were asked to consider the following:         • How do you create a work environment where people feel heard and valued and a sense of belonging?       • How do we continue to lift the voices of folks that are not in the room?         • CM is exempt from tracking community benefit dollars as a public entity.       • 18% of hospital CEOs nationwide have turned over since July 2022. In Rural Critical Access Hospitals in WA, 22% of CEOs have turned over.         • Diane       • A conference session focused on healthcare challenges in rural communities. They offered transparency and perception management as tools for leaders. Transparency includes being open about what what's going on, including the management of issues that bring challenges. This allowed employees to have a more accurate view of what was happening. Perception includes considering whether there are opportunities to adjust how and what we communicate to ensure ream members have the right and enough information to understand realities in their workplace.		eases staff stress. Change for the sake of change can cause
with and aligns to our values.         New Business         • WSHA Conference Discussion         • Jessica         • Commissioners, were asked to consider the following:         • How do you create a work environment where people feel heard and valued and a sense of belonging?         • How do we better serve vulnerable populations?         • How do we continue to lift the voices of folks that are not in the room?         • CM is exempt from tracking community benefit dollars as a public entity.         • 18% of hospital CEOs nationwide have turned over since July 2022. In Rural Critical Access Hospitals in WA, 22% of CEOs have turned over.         • Diane         • A conference session focused on healthcare challenges in rural communities. They offered transparency and perception management as tools for leaders. Transparency includes being open about what what's going on, including the management of issues that bring challenges. This allowed employees to have a more accurate view of what was happening. Perception includes considering whether there are opportunities to adjust how and what we communicate to ensure ream members have the right and enough information to understand realities in their workplace.		
New Business       • WSHA Conference Discussion         • Jessica       • Commissioners, were asked to consider the following:         • How do you create a work environment where people feel heard and valued and a sense of belonging?         • How do we better serve vulnerable populations?         • How do we continue to lift the voices of folks that are not in the room?         • CM is exempt from tracking community benefit dollars as a public entity.         • 18% of hospital CEOs nationwide have turned over since July 2022. In Rural Critical Access Hospitals in WA, 22% of CEOs have turned over.         • Diane         • A conference session focused on healthcare challenges in rural communities. They offered transparency and perception management as tools for leaders. Transparency includes being open about what what's going on, including the management of issues that bring challenges. This allowed employees to have a more accurate view of what was happening. Perception includes considering whether there are opportunities to adjust how and what we communicate to ensure ream members have the right and enough information to understand realities in their workplace.		
<ul> <li>Jessica <ul> <li>Commissioners, were asked to consider the following:</li> <li>How do you create a work environment where people feel heard and valued and a sense of belonging?</li> <li>How do we better serve vulnerable populations?</li> <li>How do we continue to lift the voices of folks that are not in the room?</li> <li>CM is exempt from tracking community benefit dollars as a public entity.</li> <li>18% of hospital CEOs nationwide have turned over since July 2022. In Rural Critical Access Hospitals in WA, 22% of CEOs have turned over.</li> </ul> </li> <li>Diane <ul> <li>A conference session focused on healthcare challenges in rural communities. They offered transparency and perception management as tools for leaders. Transparency includes being open about what what's going on, including the management of issues that bring challenges. This allowed employees to have a more accurate view of what was happening. Perception includes considering whether there are opportunities to adjust how and what we communicate to ensure ream members have the right and enough information to understand realities in their workplace.</li> </ul></li></ul>	New Business	
<ul> <li>Commissioners, were asked to consider the following:</li> <li>How do you create a work environment where people feel heard and valued and a sense of belonging?</li> <li>How do we better serve vulnerable populations?</li> <li>How do we continue to lift the voices of folks that are not in the room?</li> <li>CM is exempt from tracking community benefit dollars as a public entity.</li> <li>18% of hospital CEOs nationwide have turned over since July 2022. In Rural Critical Access Hospitals in WA, 22% of CEOs have turned over.</li> <li>Diane</li> <li>A conference session focused on healthcare challenges in rural communities. They offered transparency and perception management as tools for leaders. Transparency includes being open about what what's going on, including the management of issues that bring challenges. This allowed employees to have a more accurate view of what was happening. Perception includes considering whether there are opportunities to adjust how and what we communicate to ensure ream members have the right and enough information to understand realities in their workplace.</li> </ul>		
<ul> <li>How do you create a work environment where people feel heard and valued and a sense of belonging?</li> <li>How do we better serve vulnerable populations?</li> <li>How do we continue to lift the voices of folks that are not in the room?</li> <li>CM is exempt from tracking community benefit dollars as a public entity.</li> <li>18% of hospital CEOs nationwide have turned over since July 2022. In Rural Critical Access Hospitals in WA, 22% of CEOs have turned over.</li> <li>Diane</li> <li>A conference session focused on healthcare challenges in rural communities. They offered transparency and perception management as tools for leaders. Transparency includes being open about what what's going on, including the management of issues that bring challenges. This allowed employees to have a more accurate view of what was happening. Perception includes considering whether there are opportunities to adjust how and what we communicate to ensure ream members have the right and enough information to understand realities in their workplace.</li> </ul>		
<ul> <li>feel heard and valued and a sense of belonging?</li> <li>How do we better serve vulnerable populations?</li> <li>How do we continue to lift the voices of folks that are not in the room?</li> <li>CM is exempt from tracking community benefit dollars as a public entity.</li> <li>18% of hospital CEOs nationwide have turned over since July 2022. In Rural Critical Access Hospitals in WA, 22% of CEOs have turned over.</li> <li>Diane</li> <li>A conference session focused on healthcare challenges in rural communities. They offered transparency and perception management as tools for leaders. Transparency includes being open about what what's going on, including the management of issues that bring challenges. This allowed employees to have a more accurate view of what was happening. Perception includes considering whether there are opportunities to adjust how and what we communicate to ensure ream members have the right and enough information to understand realities in their workplace.</li> </ul>		
<ul> <li>How do we better serve vulnerable populations?</li> <li>How do we continue to lift the voices of folks that are not in the room?</li> <li>CM is exempt from tracking community benefit dollars as a public entity.</li> <li>18% of hospital CEOs nationwide have turned over since July 2022. In Rural Critical Access Hospitals in WA, 22% of CEOs have turned over.</li> <li>Diane</li> <li>A conference session focused on healthcare challenges in rural communities. They offered transparency and perception management as tools for leaders. Transparency includes being open about what what's going on, including the management of issues that bring challenges. This allowed employees to have a more accurate view of what was happening. Perception includes considering whether there are opportunities to adjust how and what we communicate to ensure ream members have the right and enough information to understand realities in their workplace.</li> </ul>		
<ul> <li>How do we continue to lift the voices of folks that are not in the room?</li> <li>CM is exempt from tracking community benefit dollars as a public entity.</li> <li>18% of hospital CEOs nationwide have turned over since July 2022. In Rural Critical Access Hospitals in WA, 22% of CEOs have turned over.</li> <li>Diane</li> <li>A conference session focused on healthcare challenges in rural communities. They offered transparency and perception management as tools for leaders. Transparency includes being open about what what's going on, including the management of issues that bring challenges. This allowed employees to have a more accurate view of what was happening. Perception includes considering whether there are opportunities to adjust how and what we communicate to ensure ream members have the right and enough information to understand realities in their workplace.</li> </ul>		
<ul> <li>not in the room?</li> <li>CM is exempt from tracking community benefit dollars as a public entity.</li> <li>18% of hospital CEOs nationwide have turned over since July 2022. In Rural Critical Access Hospitals in WA, 22% of CEOs have turned over.</li> <li>Diane         <ul> <li>A conference session focused on healthcare challenges in rural communities. They offered transparency and perception management as tools for leaders. Transparency includes being open about what what's going on, including the management of issues that bring challenges. This allowed employees to have a more accurate view of what was happening. Perception includes considering whether there are opportunities to adjust how and what we communicate to ensure ream members have the right and enough information to understand realities in their workplace.</li> </ul> </li> </ul>		
<ul> <li>CM is exempt from tracking community benefit dollars as a public entity.</li> <li>18% of hospital CEOs nationwide have turned over since July 2022. In Rural Critical Access Hospitals in WA, 22% of CEOs have turned over.</li> <li>Diane         <ul> <li>A conference session focused on healthcare challenges in rural communities. They offered transparency and perception management as tools for leaders. Transparency includes being open about what what's going on, including the management of issues that bring challenges. This allowed employees to have a more accurate view of what was happening. Perception includes considering whether there are opportunities to adjust how and what we communicate to ensure ream members have the right and enough information to understand realities in their workplace.</li> </ul> </li> </ul>		
<ul> <li>public entity.</li> <li>18% of hospital CEOs nationwide have turned over since July 2022. In Rural Critical Access Hospitals in WA, 22% of CEOs have turned over.</li> <li>Diane</li> <li>A conference session focused on healthcare challenges in rural communities. They offered transparency and perception management as tools for leaders. Transparency includes being open about what what's going on, including the management of issues that bring challenges. This allowed employees to have a more accurate view of what was happening. Perception includes considering whether there are opportunities to adjust how and what we communicate to ensure ream members have the right and enough information to understand realities in their workplace.</li> </ul>		
<ul> <li>18% of hospital CEOs nationwide have turned over since July 2022. In Rural Critical Access Hospitals in WA, 22% of CEOs have turned over.</li> <li>Diane</li> <li>A conference session focused on healthcare challenges in rural communities. They offered transparency and perception management as tools for leaders. Transparency includes being open about what what's going on, including the management of issues that bring challenges. This allowed employees to have a more accurate view of what was happening. Perception includes considering whether there are opportunities to adjust how and what we communicate to ensure ream members have the right and enough information to understand realities in their workplace.</li> </ul>		
July 2022. In Rural Critical Access Hospitals in WA, 22% of CEOs have turned over.		
<ul> <li>Diane</li> <li>A conference session focused on healthcare challenges in rural communities. They offered transparency and perception management as tools for leaders. Transparency includes being open about what what's going on, including the management of issues that bring challenges. This allowed employees to have a more accurate view of what was happening. Perception includes considering whether there are opportunities to adjust how and what we communicate to ensure ream members have the right and enough information to understand realities in their workplace.</li> </ul>		
Diane     A conference session focused on healthcare challenges in rural communities. They offered transparency and perception management as tools for leaders. Transparency includes being open about what what's going on, including the management of issues that bring challenges. This allowed employees to have a more accurate view of what was happening. Perception includes considering whether there are opportunities to adjust how and what we communicate to ensure ream members have the right and enough information to understand realities in their workplace.		
<ul> <li>A conference session focused on healthcare challenges in rural communities. They offered transparency and perception management as tools for leaders. Transparency includes being open about what what's going on, including the management of issues that bring challenges. This allowed employees to have a more accurate view of what was happening. Perception includes considering whether there are opportunities to adjust how and what we communicate to ensure ream members have the right and enough information to understand realities in their workplace.</li> </ul>		
rural communities. They offered transparency and perception management as tools for leaders. Transparency includes being open about what what's going on, including the management of issues that bring challenges. This allowed employees to have a more accurate view of what was happening. Perception includes considering whether there are opportunities to adjust how and what we communicate to ensure ream members have the right and enough information to understand realities in their workplace.		
perception management as tools for leaders. Transparency includes being open about what what's going on, including the management of issues that bring challenges. This allowed employees to have a more accurate view of what was happening. Perception includes considering whether there are opportunities to adjust how and what we communicate to ensure ream members have the right and enough information to understand realities in their workplace.		
includes being open about what what's going on, including the management of issues that bring challenges. This allowed employees to have a more accurate view of what was happening. Perception includes considering whether there are opportunities to adjust how and what we communicate to ensure ream members have the right and enough information to understand realities in their workplace.		
the management of issues that bring challenges. This allowed employees to have a more accurate view of what was happening. Perception includes considering whether there are opportunities to adjust how and what we communicate to ensure ream members have the right and enough information to understand realities in their workplace.		
allowed employees to have a more accurate view of what was happening. Perception includes considering whether there are opportunities to adjust how and what we communicate to ensure ream members have the right and enough information to understand realities in their workplace.		
was happening. Perception includes considering whether there are opportunities to adjust how and what we communicate to ensure ream members have the right and enough information to understand realities in their workplace.		
there are opportunities to adjust how and what we communicate to ensure ream members have the right and enough information to understand realities in their workplace.		
communicate to ensure ream members have the right and enough information to understand realities in their workplace.		
enough information to understand realities in their workplace.		
workplace.		
<ul> <li>Strategic Question:</li> </ul>		
		<ul> <li>Strategic Question:</li> </ul>
<ul> <li>What work do we have to do to manage and reshape</li> </ul>		
perception?		noreantian?

	The commissioners reported the value of reverses advection has		
	The commissioners reported the value of governance education has     allowed heard to better understand their roles and support the CEO		
	allowed board to better understand their roles and support the CEO,		
Committee Reports	rather than trying to fulfill the CEO's responsibilities.		
Committee Reports	Finance Committee		
	Bruce Williams provided the Finance Committee report.		
	<ul> <li>A huge thanks to Strode Weaver, a member of the Finance</li> </ul>		
	Committee. He always brings great insight, perspective, and		
	wisdom to the group.		
	<ul> <li>All policies were recommended to be approved and will be</li> </ul>		
	in August's consent agenda.		
	• CM generated a small profit last year. We budgeted a deficit		
	for 2023 that included valuable investments in market		
	wages, consultant work, and other process improvement		
	items.		
	• The group is heavily focused on clinic stats and revenue to		
	grow the number of clinic visits. The goals of this review are		
	to ensure better patient access, improve and support staff		
	morale through team-based care, and monitor revenue for		
	sustainability.		
	<ul> <li>CM currently has \$13.8 million in cash and cash</li> </ul>		
	equivalents.		
	• Kudos to Gustavo as a newer commissioner and forward-		
	thinking individual, who initiated a discussion around		
	investing in innovative programs at CM.		
	<ul> <li>Hospital Governing Boards Committee &amp; WSHA Board Committee</li> <li>Bruce Williams provided the Hospital Governing Boards Committee report.</li> </ul>		
	<ul> <li>The meetings encouraged Commissioners to think about</li> </ul>		
	employee health and burnout at all levels.		
	<ul> <li>The groups were asked to monitor the employee impact of purse staffing ratio logiclation and rollout</li> </ul>		
	nurse staffing ratio legislation and rollout.		
	• The DOH interpreted that anyone in the world who receives		
	care in WA is eligible to be considered for a hospital's		
	<ul> <li>charity care program.</li> <li>WSHA is moving quickly to confront payor challenges by</li> </ul>		
	<ul> <li>WSHA is moving quickly to confront payor challenges by collecting statewide data.</li> </ul>		
June Finance Report	Marianne provided the Finance Report.		
oune i mance Report	<ul> <li>Waname provided the rinance report.</li> <li>We have a budget variance of \$133,000. Professional fees</li> </ul>		
	are over budget by (\$37,000) due to Meditech consulting		
	fees, Nurse Registry Fees, and Clinic Provider feeds due to Locum PA.		
	<ul> <li>Purchased services and expenses are over budget by (\$36,000) due to IT expense for Centricity, Business Office</li> </ul>		
	support services, and Radiology expenses.		
	<ul> <li>Days in Net Accounts Receivable increased from 62.2 days</li> </ul>		
	in May to 64.3 days in June and Gross Accounts Receivable		
	has increased by \$261,000 from May.		
	<ul> <li>CM is moving forward with TruBridge, who has been helping us in the business office for the last 18 months. Within the</li> </ul>		
	next 60 days, new billing statements should be rolled out.		
	<ul> <li>Marianne hosted two Finance orientations for Gustavo, Jessica, Kathy Jo, and Megan.</li> </ul>		
	JESSICA, MALLY JU, ALLY IVEYALL.		

	<ul> <li>CM built out a preliminary 2024 capital budget. Directors have been working to submit operational and capital expenses.</li> </ul>
	<ul> <li>There is interim cost report work to come.</li> </ul>
	<ul> <li>It is fabulous to work with new hospitalists.</li> </ul>
	<ul> <li>Megan revitalized Open Forum slides and brought a new tangible energy.</li> </ul>
Administrator Report	Diane provided the Administrator Report.
	Open Forum
	<ul> <li>There was good attendance at the July Open Forum meetings, totaling 15-20 people each session. We may need to rethink the evening Open Forum which does not typically yield a high turnout.</li> </ul>
	Noridian (Liaison for Medicare Payments)
	<ul> <li>CM applied for ambulance cost-based reimbursement. We do not meet the distance requirement, but are the only ambulance allowed by statute to provide services in our district. If approved, this will provide a significant and positive impact for us.</li> </ul>
	• WSNA
	<ul> <li>The current WSNA contract ends in September. Negotiations are underway and Melissa and Natasha are to thank for moving this work. CM aims to finalize discussions by September 30<sup>th</sup>.</li> </ul>
	Thriving Together NCW
	<ul> <li>CM was awarded a \$125,000 planning grant for Mobile Integrated Health that must be allocated by the end of September. CM hired a consultant to help structure the work.</li> </ul>
	NCW Hospital Council
	<ul> <li>Diane will attend a council meeting on July 27<sup>th</sup>. Sue Birch from the Healthcare Authority will be in attendance. Hospital leaders will talk with her about rural challenges, payment reform and the Healthcare Cost Transparency board.</li> </ul>
	New Per Diem Physician
	<ul> <li>Drew Chambers, PA-C will be joining our team in late summer/early fall. We anticipate that he will work in the clinic and cover hospital patients.</li> </ul>
	<ul> <li>Congratulations to Whitney for achieving her master's degree.</li> <li>Kudos to Melissa for leading the effort to bring HR professionals together. A group will be hosted in September at CM.</li> </ul>
Board Action Items	<ul> <li>Check your email.</li> <li>There is an education session prior to August board meeting at 4:30 PM.</li> </ul>
Meeting Evaluation/ Commissioner Comments	• The team-based care report was excellent, and the group is pleased with the Q2 dashboard.
	Requested future updates:
	<ul> <li>Nursing</li> <li>Data around the number of folks on Apple Health who were lost to redetermination requirements.</li> </ul>
Adjournment	Tom made a motion to adjourn the meeting at 8:24 PM. Bruce
• • • •	seconded the motion and the commissioners unanimously agreed.

Tom Baranouskas, President

Mall Boyd, Secretary



CASCADE MEDICAL PARTNERS IN YOUR HEALTH

Title:	Non-Payroll Warrant / EFT Release	Effective Date:	07/01/2004
Categories:	Board of Commissioners Approved Date: Not Approved Ye		Not Approved Yet
Prepared By:	Marianne Vincent (Chief Financial Officer)		
Reviewed By:	Diane Blake (Chief Executive Officer)		
Approved By:	Board of Commissioners; No Users		

**POLICY:** It is the policy of CM to release approved non-payroll warrants and electronic fund transfers only after being authorized by the Chief Executive Officer, Chief Financial Officer, or the Chief Operating Officer.

**PROCEDURE:** Accounts payable warrants will be run every <u>week.two weeks on the off week of payroll</u>. Warrants will go through the normal administrative review and approval process, including signature authorization. This process includes a review by the Director of Accounting, the Chief Financial Officer and either the Chief Executive Officer or the Chief Operating Officer. The Accounting Team may use the signature stamp for the AP warrants, with the permission of the Chief Executive Officer or Chief Financial Officer. At this point the signed warrants are released.

Electronic fund transfers may be established for selected vendors and employee benefit administrators with prior approval by the CFO or CEO and appropriate staff with the County Treasurer. EFT transactions will be approved by the CFO or CEO before being sent to the County Treasurer for processing.

Prior to each Board of Commissioners monthly board meeting, the <u>Voucher Register</u> warrant and EFT registers with an explanation for each purchase is provided to the Board of Commissions via email.in the Board packets and a Vouchers Summary is provided in the Board packet. The Board of Commissioners may approve the <u>Vouchers SummaryAP warrants and EFTs</u> through consent agenda, having the option to pull and review any items prior to approval. Once the <u>Vouchers Summary is AP warrants and EFTs</u> are approved by the Board of Commissioners, the<u>y warrants and EFTs</u> are filed in the accounting department.



PARTNERS IN YOUR HEALTH

Title:	Capital Spending Approval Matrix	Effective Date:	11/01/2007
Categories:	Board of CommissionersApproved Date:08/25/2020		
Prepared By:	Marianne Vincent (Chief Financial Officer)		
Reviewed By:	Diane Blake (Chief Executive Officer); Board Finance Committee		
Approved By:	Board of Commissioners; Diane Blake (Chief Executive Officer)		

**POLICY:** The Board of Commissioners delegate authority for approving major and minor capital spending according to the guidelines set forth below. These guidelines shall also be used to set approval limits for purchased services and agreements. With the exception of Purchase Orders, all other contracts and agreements entered into by Cascade Medical must be signed by the CEO and/or the Board of Commissioners.

#### **PROCEDURE:**

#### **Approving Authority Matrix**

	Dept. Head	Assistant Administrators	CEO	Board of Commissioners
Capital Equipment – Budgeted				
New (\$5,000 - \$25,000)	R	R	А	Inform
New (Over \$25,000)	R	R	R	A
Replacement (\$5,000 - \$25,000)	R	R	А	Inform
Replacement (Over \$25,000)	R	R	R	А
Urgent/Emergent	R	R	А	Inform
Capital Equipment – Non Budgete				
New (\$5,000)	R	R	A	Inform
New (Over \$5,000)	R	R	R	A
Minor Equipment	\$500	\$501 - \$2,500	\$2,501 - \$4,999	N/A
	А	А	А	N/A
Urgent/Emergent	R	R	А	Inform

R=Recommend

A=Approve



PARTNERS IN YOUR HEALTH

Title:	Financial Management Policy	Effective Date:	08/19/2017
Categories:	Board of Commissioners Approved Date: Not Approved Yet		
Prepared By:	Marianne Vincent (Chief Financial Officer)		
Reviewed By:	Diane Blake (Chief Executive Officer); Board Finance Committee		
Approved By:	Board of Commissioners; No Users		

#### Purpose

The health care services provided by Chelan County Public Hospital District No. 1 are a valuable resource to the residents of Leavenworth and western Chelan County and to the visitors who come to enjoy the Upper Valley's scenic and cultural attractions. The set of policies outlined below are designed to keep these resources available and to anticipate health care needs of residents and visitors well into the future.

Written, adopted financial policies have many benefits, such as assisting the elected officials and staff in the financial management of the municipality, saving time and energy when discussing financial matters, engendering public confidence, and providing continuity over time as elected officials and staff members change. While these policies will be amended periodically, they will provide the foundation and framework for many of the issues and decisions facing the District. They will promote sound financial management and assist the District's stability, efficiency, and effectiveness.

#### **Overall Financial Policy**

- Ensure the ongoing financial integrity of the District.
- Safeguard the financial assets of the District and preserve the taxpayer's investments.
- Ensure adequate funds are available to support on-going health care services and to meet the future health care needs of the community.
- Provide accurate financial information to District Commissioners, staff and the public in a timely manner.
- Maintain a spirit of openness and transparency while being fully accountable to the public for the District's fiscal activities.

#### **Sections**

- I. General Policies
- II. Accounting policies
- III. Cash Management policies and maintenance of cash reserves
- IV. Debt policies
- V. Revenue Cycle Management policies
- VI. Expenditure policies
- VII. Financial Reporting policies
- VIII. Budgeting policies
- IX. Management of capital and other assets
- X. Communication policies



Title:	Financial Management Policy	Effective Date:	08/19/2017		
Categories:	Board of Commissioners Approved Date: Not Approved Yet				
Prepared By:	epared By: Marianne Vincent (Chief Financial Officer)				
Reviewed By:	Diane Blake (Chief Executive Officer); Board Finance Committee				
Approved By: Board of Commissioners; No Users					

#### I. General Policies

- 1. The District may adopt resolutions to set financial policies to assure the financial strength and accountability of the District.
- 2. The Chief Executive Officer ("CEO") and Chief Financial Officer ("CFO") will develop administrative directives and general procedures for implementing financial policies approved by the Board of Commissioners.
- 3. All Departments will share in the responsibility of meeting policy goals and ensuring long-term financial health. Future service plans and programs will be developed to reflect current policy directives, projected resources, and future service requirements.
- 4. To attract and retain employees necessary for providing high quality services, the District will establish and maintain a competitive compensation and benefit package with the public and private sectors.
- 5. Efforts will be coordinated with other governmental agencies to achieve common policy objectives, share the cost of providing governmental services on an equitable basis, and support favorable legislation at the state and federal level.
- 6. The District will initiate, encourage, and participate in economic development efforts to create job opportunities and strengthen the local economy.
- 7. The District will strive to maintain fair and equitable relationships with its contractors and suppliers.
- **II.** <u>Accounting Policies</u> Comply with prevailing federal, state, and local statutes and regulations. Conform to a comprehensive basis of accounting in compliance with Washington State statutes and with generally accepted accounting principles (GAAP) as promulgated by the Governmental Accounting Standards Board (GASB) where applicable.
  - <u>Accounting principles</u>. The District will account for assets, liabilities, revenues and expenses in conformity with accounting principles generally accepted in the United States of America and the state of Washington as applicable to public hospital districts, and in accordance with standards established by the Governmental Accounting Standards Board. The District will use enterprise fund accounting and revenues and expenses will be recognized on an accrual basis using the economic resources measurement focus. The District will utilize a fiscal period ending on December 31<sup>st</sup> of each year.
  - 2. <u>Departmental Accounting</u>. Gross revenues and operating expenses for individual service areas within the District's hospital and clinic will be segregated through the use of departmental accounting, in a manner consistent with State Auditor's Office and Medicare Cost Reporting requirements.
  - 3. <u>Restricted funds</u>. The District will account for expenditures from funds that are restricted as to use by donors, restricted to specific purposes by the Board of Commissioners, restricted by financing covenants or otherwise restricted by law. Funds received that are not under such restrictions will be part of the general fund and not earmarked for specific purposes or activities.



Title:	Financial Management Policy	Effective Date:	08/19/2017		
Categories:	Board of Commissioners Approved Date: Not Approved Yet				
Prepared By:	Prepared By: Marianne Vincent (Chief Financial Officer)				
Reviewed By:	Reviewed By: Diane Blake (Chief Executive Officer); Board Finance Committee				
Approved By: Board of Commissioners; No Users					

- 4. <u>Capital items</u>. Building and equipment purchases costing in excess of \$5,000 per item and having useful lives of one year or more will be recorded as capital assets on the District's balance sheet and depreciated on a straight line basis. Leased items meeting the definition of capital leases will be amortized over the lesser of the useful life or lease term.
- 5. <u>Inventory</u>. Inventories of medical, pharmaceutical and other supplies will be valued on a first in, first out basis. Inventory values will be verified at least annually by departmental and accounting staff.
- 6. <u>Prepaid expense</u>. Non-capital expenses costing \$5,000 or more that will be of value to or benefit future periods will be treated as prepaid expenses and amortized over the expected benefit period.
- 7. <u>Tax revenue</u>. Tax revenues that are expected to be received over the course of a fiscal year will be recognized as a level amount in each monthly accounting period.
- 8. <u>Time off accrual</u>. The value of any accrued compensated absence time, such as Paid Time Off, that may be paid to employees of the District upon termination of employment will be shown as a liability on the District's Balance Sheet.
- 9. <u>Record retention</u>. Accounting records will be retained in conformity with the state of Washington's record retention guidelines for Public Hospital Districts, or a longer period if required by state or federal regulatory authority.
- **III.** <u>Cash management and maintenance of cash reserves -</u> Manage and invest the District's operating cash to ensure its legality, safety, provide for necessary liquidity, avoid imprudent risk, and optimize yield.
  - 1. <u>Deposits</u>. All cash receipts will be deposited or transferred to the CM accounts held by the Chelan County Treasurer, who serves as the treasurer for the District. District funds will be invested by the County Treasurer's office in the Washington State Local Government Investment Pool or other investments as permitted by RCW chapter 39.
  - 2. <u>Cash Accounts</u>. The District will establish cash accounts with the County Treasurer's office for various purposes, including debt service, capital asset purchases, cost report settlement reserves and others. Funds will be deposited into and transferred between these accounts in accordance with the District's established Cash Management policy.
  - 3. <u>Reconciliations</u>. Cash balances held with the County Treasurer will be reconciled on a monthly basis to the District's accounting records by District Accounting staff, under the supervision of the District's CFO.
  - 4. <u>Cash Balancing</u>. The District's daily cash and check receipts will be listed, balanced and, except for an authorized change fund amount, deposited to the Depository Account. Deposits to the depository will be made each day the total cash deposit reaches \$200 and/or when there are checks to deposit. When receiving payment in person from a patient or other individual, the District will provide a numerically sequential receipt. Any out-of-balance conditions (cash over/short) will be immediately reported to the CEO or CFO, reviewed, and posted. Cash over/short conditions of more than \$100 shall be reported to the CEO immediately. The Board of Commissioners will be notified no later than the next regular Board meeting.



Title:	Financial Management Policy	Effective Date:	08/19/2017		
Categories:	Board of Commissioners Approved Date: Not Approved Yet				
Prepared By:	Prepared By: Marianne Vincent (Chief Financial Officer)				
Reviewed By:	eviewed By: Diane Blake (Chief Executive Officer); Board Finance Committee				
Approved By:	Approved By: Board of Commissioners; No Users				

- 5. <u>Internal Control policies</u>. The District will maintain written policies on cash handling, accounting, segregation of duties, and other internal control components. These policies will be reviewed and updated on at least an annual basis.
- 6. <u>Reserves</u>. Cash reserves, excluding those restricted to debt service or donations restricted to a specific use by donors, will be maintained at a level equivalent to 60 days of operating expenses or higher.

**IV.** <u>**Debt policy**</u> – Establish guidelines for debt financing that will provide needed capital equipment and infrastructure improvements while minimizing the impact of debt payments on current revenues.

- <u>Overall Debt Policy</u>. The Debt Policy for the District is established to help ensure that all debt is issued both prudently and cost effectively. The Debt Policy sets forth comprehensive guidelines for the issuance and management of all financings of the District. Adherence to the policy is essential to ensure that the District maintains a sound debt position and protects the credit quality of its obligations.
- 2. <u>Legal Governing Principles</u>. In the issuance and management of debt, the District shall comply with the state constitution and with all other legal requirements imposed by federal, state, and local rules and regulations, as applicable.
  - a. State Statutes The District may contract indebtedness as provided for by State law, subject to the statutory and constitutional limitations on indebtedness.
  - Federal Rules and Regulations The District shall issue and manage debt in accordance with the limitations and constraints imposed by federal rules and regulations including the Internal Revenue Code of 1986, as amended; the Treasury Department regulations there under; and the Securities Acts of 1933 and 1934.
  - c. Local Rules and Regulations The District shall issue and manage debt in accordance with the limitations and constraints imposed by local rules, policies, and regulations.
- 3. <u>Debt purposes</u>. The District may issue bonds or enter into other types of indebtedness to support major building additions or improvements, major capital equipment purchases, major purchases of software licenses or the acquisition of property. The term of any debt entered into will not exceed the useful life of the project or purchase and in no instance will exceed 40 years.
- 4. <u>Deficit financing</u>. Long term debt will not be used to support current operating requirements. Further, the District will not use deficit financing or short-term borrowing in the case of projected long-term (greater than one year) revenue shortfalls.
- 5. <u>New debt</u>. Any new debt, capital lease obligations or refinancing of current debt will be approved by the District's Board of Commissioners. The bond underwriter and bond counsel will also be approved by the Board, as will the term, rates and other significant financing components. Sufficient funding to allow the repayment of debt obligations will be provided for in budgets approved by the Board.
- 6. <u>Types of debt</u>. The District may utilize the following types of debt, subject to Board approval:



Title:Financial Management PolicyEffective Date:08/19/2017Categories:Board of CommissionersApproved Date:Not Approved YetPrepared By:Marianne Vincent (Chief Financial Officer)Reviewed By:Diane Blake (Chief Executive Officer); Board Finance CommitteeApproved By:Board of Commissioners; No UsersFinance Committee

- a. Unlimited Tax General Obligation bonds, to be used for capital projects only, which will require the approval of the voters within the District.
- b. Limited Tax General Obligation bonds, which do not require voter approval and are payable from funds collected through an existing tax levy, providing the District determines it can afford the payments and UTGO or other funding is not readily available.
- c. Short-term commercial borrowing, lines of credit and capital lease financing, as permitted by law, for the purpose of financing major equipment purchases, Information Technology investments or meeting short-term liquidity needs during anticipated temporary interruptions in cash receipts from operations.
- d. Revenue bonds, to be used for financing building construction or improvements.
- Refunding bonds, to be used in debt refinance to achieve true savings as market opportunities arise. Refunding debt will not be used for the purpose of avoiding debt service obligations. A target 5% cost savings (discounted to its present value) over the remainder of the debt must be demonstrated unless otherwise justified.
- 7. <u>Arbitrage earnings</u>. The use of interest earnings on bond proceeds will be limited to funding the improvements specified in the authorizing bond ordinance or payment of debt service on the bonds. Proceeds from debt will be used in accordance with the purpose of the debt issue.
- 8. <u>Bond compliance</u>. To maintain the District's credit worthiness, the CEO, CFO and staff will maintain active relationships with ratings agencies and outside parties involved in debt funding and will act in accordance with the District's established Bond Compliance Policy. The District will maintain its bond rating at the highest level fiscally prudent.

# V. <u>Revenue Cycle Management policy</u> – Design, maintain and administer a revenue cycle to ensure a reliable, equitable, diversified and sufficient revenue stream to support desired services.

- <u>Billing and Collections</u>. To support the ongoing provision of health care services to the residents of the District and to those in need of care while visiting, the District will establish and maintain systems to collect appropriate amounts from patients and their government-sponsored or commercial health insurance plans for the care received. District staff will utilize an Electronic Health Record and Patient Accounting system to document the care received, create charges for the individual services provided and bill and collect payments from patients and their health plans.
- <u>Charges for services</u>. In accordance with Medicare program requirements and contracts with individual health plans, all patients will be charged the same amounts for individual service or supply items through the use of a standardized Charge Master. Maintenance of the Charge Master will be overseen by the District's CFO. The District will periodically evaluate pricing levels against industry standards, Medicare fee schedules and other available references.
- 3. <u>Compliance</u>. District staff will make appropriate efforts to ensure compliance with Medicare and Medicaid billing requirements, the provisions of contracts with individual commercial health plans and the compliance policies established by the District.



Title:	Financial Management Policy	Effective Date:	08/19/2017		
Categories:	Board of Commissioners Approved Date: Not Approved Yet				
Prepared By:	Prepared By: Marianne Vincent (Chief Financial Officer)				
Reviewed By:	Reviewed By: Diane Blake (Chief Executive Officer); Board Finance Committee				
Approved By: Board of Commissioners; No Users					

- 4. <u>Cash receipt controls</u>. The District's Business Services Director and CFO will enforce proper segregation of duties to ensure that staff opening mail and preparing daily cash and check deposits are different from those staff updating payments and adjustments to individual patient accounts.
- 5. <u>Payment reconciliation</u>. The Business Services Director, Accounting Director and CFO will ensure that patient and health plan payments are reconciled on a monthly basis with bank and County Treasurer records.
- 6. <u>Delinquent accounts</u>. The District will make aggressive, professional and timely efforts to collect balances due on patient accounts. The District may utilize one or more collection agencies, which may in turn utilize legal actions, liens and other methods of collection as allowed by law. The District may also establish short-term installment payment plans with patients needing additional time to pay their accounts.
- 7. <u>Financial Assistance</u>. In accordance with the District's established Financial Assistance policy, District staff will identify and assist patients who are unable to make full payment on their accounts and meet the income and other criteria established in the policy.
- 8. <u>Overpayments</u>. When overpayments have occurred on patient accounts, the Business Office staff will initiate refunds to patients or either refunds or payment adjustments with health plans, as appropriate, on a timely basis.
- 9. <u>Reporting</u>. Accounts Receivable balances, collection trends and other revenue cycle management information will be reported by the CFO to the CEO and Board of Commissioners on a monthly basis.
- 10. <u>Cost Reports</u>. With the assistance of the District's audit firm, financial staff will file a cost report with the Medicare program each year within the regulatory deadline. Information in the report will be evaluated to ensure optimal reimbursement from the Medicare program.
- 11. <u>Insurance contracts</u>. The CFO will endeavor to establish contractual relationships with health care plans providing coverage to residents of the District, wherever possible at terms favorable to the District.
- VI. <u>Expenditure policies</u> establish appropriate service levels and administer the expenditures of available resources to ensure fiscal stability and the effective and efficient delivery of services
  - <u>Means of payments</u>. Any payments made by the District will be done using either warrants drawn on CM accounts held by the Chelan County Treasurer, electronic fund transfers, or payroll direct deposits initiated from those accounts to individual employee bank accounts. In accordance with the established Warrant/EFT Release policy, these payments will be approved by the Board of Commissioners at a public meeting.
  - 2. <u>Authorizations</u>. Payments will be authorized by one of the following means prior to release:
    - a. Purchase orders that are completed in accordance with the established General Fund Distribution policy.
    - b. Payments made for goods or services as part of a vendor contract signed by the District's CEO. These will be authorized by the applicable Department Director or Senior Leader.



PARTNERS IN YOUR HEALTH

Title:	Financial Management Policy	Effective Date:	08/19/2017		
Categories:	Board of Commissioners Approved Date: Not Approved Yet				
Prepared By:	Marianne Vincent (Chief Financial Officer)				
Reviewed By:	Diane Blake (Chief Executive Officer); Board Finance Committee				
Approved By: Board of Commissioners; No Users					

- c. Check requests signed by a Department Director or Senior Leader and in accordance with the Spending Approval Matrix policy.
- d. Reimbursements made to employees for travel expenses or personal expenditures made on behalf of the District, which will be done using established forms and subject to inclusion of supporting documentation and approval by the employee's supervisor in accordance with the Expense and Travel Reimbursement policy.
- e. Electronic fund transfers authorized by the CFO or CEO.
- f. Payroll expenditures authorized by the employee's supervisor using the District's payroll/time & attendance system and subject to existing payroll policies and union contracts where applicable.
- 3. <u>Recording payments</u>. All expenditures will be recorded in the District's accounting system and will be assigned to an account number in accordance with the type of expenditure and the benefitting service.
- 4. <u>Petty cash</u>. The CFO may authorize one or more petty cash or change funds for minor cash expenditures or making change for cash payments. Payments made from petty cash will be recorded individually in the District's accounting system in accordance with the established Petty Cash policy. In no event will the value of a petty cash fund exceed \$250.
- VII. <u>Financial Reporting policies</u> to provide complete and accurate reporting of the District's financial position to Commissioners, District staff and interested members of the public.
  - <u>Financial statements</u>. District financial staff will prepare financial statements on a monthly basis for review by the Board of Commissioners, District staff and interested members of the public. Statements will be prepared on an accrual basis with revenues and expenses shown in the period in which services occurred or benefits were provided. Monthly financial statements will include, at a minimum, Balance Sheet, Revenue and Expense and Cash Flow statements.
  - 2. <u>Statement presentation</u>. Financial statements will be presented to the Board of Commissioners by the District's CFO, who will also provide comparisons with budgeted and prior year financial results, patient volume statistics and other analytical reports as requested by the Board. Financial statements for the most recent month will normally be provided at the Commissioners' next public meeting. The Board will also be provided, for approval, a <u>vouchers summarydetailed listing</u> of the previous month's warrants issued, and electronic fund transfers made, along with the balances of patient accounts sent to collection agencies and discounts provided under the Financial Assistance (Charity) policy. The Board will receive an emailed Voucher Register prior to each Board meeting with a detailed listing of the previous month's warrants issued, and electronic fund transfers made.
  - 3. <u>Finance Committee</u>. District financial staff and the CFO will provide additional, in-depth financial reporting and a discussion of District financial issues to the Board of Commissioner's Finance Committee, in accordance with the Committee's charter and annual work plan. Any changes to the financial information package presented to the full Board will be reviewed and approved by the Finance Committee.



Title:	Financial Management Policy	Effective Date:	08/19/2017		
Categories:	Board of CommissionersApproved Date:Not Approved Yet				
Prepared By:	Prepared By: Marianne Vincent (Chief Financial Officer)				
Reviewed By:	Reviewed By: Diane Blake (Chief Executive Officer); Board Finance Committee				
Approved By: Board of Commissioners; No Users					

- 4. <u>Annual audit</u>. On an annual basis, the Board of Commissioners will approve the engagement of an independent Certified Public Accounting firm, which will review and audit the District's financial records, prepare financial statements in conformance with the Accounting Policies shown in Section I and review and report upon the adequacy of the District's financial controls. The CPA firm will report directly to the Board and will receive the full cooperation and support of the District's financial and management staff during the course of their audit.
- 5. <u>Reporting</u>. The District's CPA firm will provide their report, including audited financial statements, to the Board of Commissioners no later than June 30 of each year. The CPA firm will also provide the audited financial statements, copies of their workpapers and any additional requested reports to the Washington State Auditor's office in accordance with the SAO's established timelines. District financial staff will cooperate fully with any requests for additional information made by the State Auditor's Office staff.
- 6. <u>Other services</u>. At the discretion of District Management, the CPA firm engaged to perform the District's annual audit may also assist in the preparation of the District's annual Medicare Cost Report, along with responses to external audits that may be performed by the Medicare program, its administrative contractors, the Washington State Health Care Authority and Medicaid Managed Care Organizations. The CPA firm may also assist in the preparation of reports required by the Washington State Department of Health.

#### VIII. <u>Budgeting policies</u> – to establish a planning and control process for future periods

- 1. <u>Budgeting purpose</u>. The Board of Commissioners and management of the District will prepare budgets for the purpose of establishing a financial plan for future periods, guiding decision-making in those periods and serving as a control and comparison during those periods.
- 2. <u>Annual Budgets</u>. On an annual basis, the Board of Commissioners will adopt a Revenues and Expenses (Operating) Budget, a Cash Flow Budget and a Capital Budget.
- 3. <u>Approval</u>. Budgets will be prepared by the District's management staff and presented to the Board in draft form at a public meeting in September of each year. After initial review, budgets will be presented to the Board for final approval at a public budget hearing in October. Public notice of the budget hearing will be made in advance in accordance with statutory requirements of the State of Washington. Budget approval will consist of Resolutions adopting the final budgets and authorizing tax levy amounts.
- 4. <u>Management responsibilities</u>. Operating and Capital Budgets will be prepared by Department Directors and will project patient volumes, line item revenues and expenses and capital equipment needs for their departments. Operating Budgets will be prepared for the upcoming fiscal year while Capital Budgets will show projected capital needs for at least three years into the future. Department Directors will strive to ensure budgets are consistent with the District's Strategic Objectives and are prepared in a complete, accurate and realistic manner. District Senior Leadership will review submitted budgets, provide preliminary approval, deferral or disapproval, and consolidate budgets for Board review.



Title:	Financial Management Policy	Effective Date:	08/19/2017		
Categories:	Board of CommissionersApproved Date:Not Approved Yet				
Prepared By:	Prepared By: Marianne Vincent (Chief Financial Officer)				
Reviewed By:	Reviewed By: Diane Blake (Chief Executive Officer); Board Finance Committee				
Approved By: Board of Commissioners; No Users					

5. <u>Budget guidelines</u>. It will be the goal of the District to create Operating and Cash Flow budgets in which operating revenues plus tax receipts meet or exceed necessary expenditures. Budget volumes and revenue estimates will be made conservatively using information from reliable economic forecasts and state or other governmental agencies. Revenues from expected donations, grants or sources of limited duration will be fully disclosed during budget review and approval and will not be utilized to support on-going operations.

In the event a balanced budget is not attainable, and the cause of the imbalance is expected to last for no more than one year, the planned use of cash reserves to balance the budget is permitted. If a budget shortfall is expected to continue beyond one year, the planned use of reserves must be developed as part of a corresponding strategic financial plan to close the gap through revenue increases or expenditure decreases.

Provisions within the budgets will be made to ensure adequate funds for the following:

- a. Debt service.
- b. Proper maintenance and timely replacement of the District's capital assets.
- c. Staffing levels sufficient to provide health care services and support for District operations.
- 6. <u>Budgeting new programs and services</u>. Planned new programs, expansions in service or increases in staffing levels will wherever possible be evaluated as part of the annual Operating Budget prior to approval. New programs and services will be expected to generate sufficient revenues to offset capital and operating expense increases. In evaluating staffing increases, attempts to expand individual and work group productivity rather than adding to the work force will be made, including investment in technology and other efficiency tools to maximize productivity. The District will hire additional staff only after the need for such positions has been demonstrated and documented and no productivity improvements are feasible.
- 7. <u>Use of Budgets</u>. Once adopted, the budgets will be used as a financial plan for the District's operations, and during the fiscal year will be used as a comparison and control tool for evaluation of current operations. Financial management staff will include comparisons of actual financial results to budgeted amounts in monthly reporting to the Board and District management staff.
- **IX.** <u>Management of capital and other assets</u> review and monitor the state of the District's capital equipment and infrastructure, setting priorities for its replacement and renovation based on needs, funding alternatives, and availability of resources.
  - 1. <u>Capital equipment</u>. Items costing over \$5,000 per item will be authorized prior to purchase in accordance with the established Capital Requisition policy and the Spending Approval Matrix policy.
  - <u>Asset tagging</u>. Capital equipment items, along with minor equipment items costing over \$500, must be authorized for ordering by completion of the Capital Request Form by a Department Director or Senior Leader. When received, these items will be tagged prior to being placed into service using asset tags applied by the Materials Management department staff. Where applicable,



#### CASCADE MEDICAL PARTNERS IN YOUR HEALTH

Title:Financial Management PolicyEffective Date:08/19/2017Categories:Board of CommissionersApproved Date:Not Approved YetPrepared By:Marianne Vincent (Chief Financial Officer);<br/>Board of Commissioners; No UsersVot Approved SetApproved By:Board of Commissioners; No UsersVot Set

equipment used in patient care areas will also be inspected by the District's Biomedical Engineering consultant.

- 3. <u>Surplus</u>. Any previously purchased capital or minor equipment item with an asset tag that has exceeded its useful life and is meant to be traded-in, sold or discarded, must be declared as surplus by the Board of Commissioners.
- 4. <u>Capital Facilities Plan (CFP)</u>. In addition to the three-year Capital Budget, the District may create and maintain a Capital Facilities Plan which will encompass a longer-term planning period, as follows:
  - a. The CFP will include all projects to maintain public capital facilities required to maintain service levels at standards established by the Board of Commissioners. It may also include for consideration such other projects as requested by the CEO or Board of Commissioners.
  - b. The CFP will provide details on each capital project plan including estimated costs, sources of financing and a full description of the project.
  - c. The District will finance only those capital improvements that are consistent with the adopted CFP and District priorities. All capital improvement operating and maintenance costs will be included in operating budget forecasts.
  - d. A status review of the CFP will be conducted periodically, and a report will be presented by the CEO or his/her designee, to the Board of Commissioners.
- 5. <u>Insurance</u>. The District will purchase and maintain liability, property and other insurance policies that fully protect the District from all reasonably-anticipated losses. These policies will include:
  - a. Professional and general liability, including medical malpractice liability and non-medical tort claims.
  - b. Directors and Officers liability, including employment practices liability.
  - c. Property, covering buildings, equipment and vehicles.
  - d. Employee dishonesty and other crime-related risks.
  - e. Cybercrime.
- X. <u>Communications policy</u> maintain transparency and comply with public information laws
  - 1. It is the policy of the District to remain as transparent as possible, follow public meetings laws and respond promptly to public information requests.
  - 2. The District shall manage relationships with the rating analysts assigned to the District's credit, using both informal and formal methods to disseminate information.
  - 3. The District's Basic Financial Statements and Notes shall be a vehicle for compliance with continuing disclosure requirements. The Notes to the Financial Statements may be supplemented with additional documentation as required. Each year included in the Notes to the Financial Statements, the District will report its compliance with debt targets and the goals of the Debt Policies.
  - 4. The District shall seek to maintain and improve its current bond rating.



CASCADE MEDICAL PARTNERS IN YOUR HEALTH

Title:	Financial Management Policy	Effective Date:	08/19/2017		
Categories:	Board of Commissioners Approved Date: Not Approved Yet				
Prepared By:	ed By: Marianne Vincent (Chief Financial Officer)				
Reviewed By:	Diane Blake (Chief Executive Officer); Board Finance Committee				
Approved By: Board of Commissioners; No Users					

# FINANCIAL ACCOUNTING WARRANTS / EFTS ISSUED

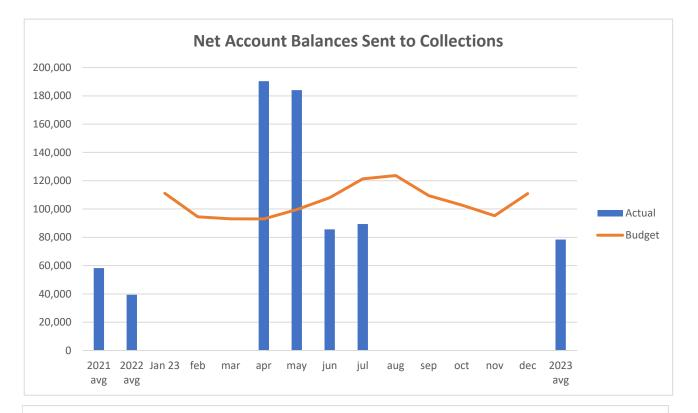
## Commissioner Meeting: Aug 23, 2023

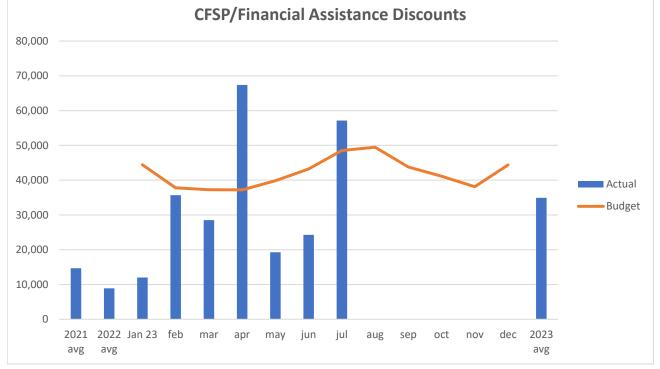
Below is a listing of the Accounts Payable warrants issued since the last Board of Commissioners meeting along with the EFT transactions and payroll EFT transactions since the last Board of Commissioners meeting.

Accounts Payable	10119787 - 10119963	\$909,411.85	07/19/2023 - 08/11/2023
Warrant Numbers			
Accounts Payable	20220276 - 20220294	\$587,396.15	07/19/2023 - 08/11/2023
<b>EFT Transactions</b>			
Payroll	14976 - 15348	\$801,385.08	07/28/2023 - 08/11/2023
<b>EFT</b> Transactions			
	Grand Total	\$2,298,193.08	

Prepared by:

Kathy Jo Evans Director of Accounting





# Cascade Medical

# Bad Debt Write Offs Financial Assistance Program Discounts

Month of July, 2023

Net Bad Debt Write-Offs	\$	89,447.67
for Board Approval		
CFSP/Financial Assistance Program	Ś	57,121.50
Discounts for Board Approval	Ŷ	57,121.50

Bad Debt/ Financial Assista Supplemental Information		
Bad Debt Write-Offs	Sent to Collection Agency	89,817.46
	less: pullback from Agency due to receipt of payments	(369.79)
	Net Bad Debt Write-Offs	 89,447.67
CFSP/Financial Assistance Applications - Discounts A	pproved	\$ 57,121.50
	Total	146,569.17

## **Credentialing Approvals**

## Adjunct Privileges: (1-year)

- Dr. Matthew Messerschmidt
- Dr. Joshua Frank

## Active Privileges (2-years)\*

- Corey Rubinfeld, PA-C
- Dr. Lauren Kendall was approved in July and the chart review was completed.

Cascade Medical's credentialing process has been followed for these providers.

## **RESOLUTION NO. 2023-07**

#### CHELAN COUNTY PUBLIC HOSPITAL DISTRICT NO. 1 CHELAN COUNTY, WASHINGTON dba CASCADE MEDICAL CENTER

A RESOLUTION of the Board of Commissioners of Public Hospital District No. 1 of Chelan County, Washington (the "District"), relating to the finances of the District; authorizing the surplus of equipment identified by the following descriptions:

Description	Serial Number	CM Asset Tag #	Market Value	Recommendation
Whirlpool Refrigerator	VSH4913947/ ET14JKXGW01	02011	\$0	Scrap Yard

**WHEREAS**, the members of the commission approved a motion for the surplus of equipment at a regular meeting of the board on August 23, 2023.

WHEREAS, the members of the commission of the district, after due consideration, declare that the above equipment is surplus to the needs of the district, agree to surplus and sell or dispose the equipment listed above.

BE IT RESOLVED BY THE COMMISSION OF PUBLIC HOSPITAL DISTRICT NO 1, CHELAN COUNTY, WASHINGTON, AS FOLLOWS:

It is hereby found and declared that the equipment be surplused.

ADOPTED AND APPROVED by the Board of Commissioners of Public Hospital District No. 1 of Chelan County, Washington, at a Regular Open Public Meeting of the Board on the 23 day of August, 2023, the following Commissioners being present and voting in favor of this resolution.

Board President, Thomas Baranouskas

Board Vice President, Bruce Williams

Commissioner Mall Boyd

Commissioner Jessica Kendall

Commissioner Gustavo Montoya

## **RESOLUTION NO. 2023-08**

#### CHELAN COUNTY PUBLIC HOSPITAL DISTRICT NO. 1 CHELAN COUNTY, WASHINGTON dba CASCADE MEDICAL CENTER

A RESOLUTION of the Board of Commissioners of Public Hospital District No. 1 of Chelan County, Washington (the "District"), relating to the finances of the District; authorizing the surplus of equipment identified by the following descriptions:

Description	Serial Number	CM Asset Tag #	Market Value	Recommendation
Refrigerator	L101919/ CTR-26PG	02989	\$0	Scrap Yard

**WHEREAS**, the members of the commission approved a motion for the surplus of equipment at a regular meeting of the board on August 23, 2023.

**WHEREAS**, the members of the commission of the district, after due consideration, declare that the above equipment is surplus to the needs of the district, agree to surplus and sell or dispose the equipment listed above.

BE IT RESOLVED BY THE COMMISSION OF PUBLIC HOSPITAL DISTRICT NO 1, CHELAN COUNTY, WASHINGTON, AS FOLLOWS:

It is hereby found and declared that the equipment be surplused.

ADOPTED AND APPROVED by the Board of Commissioners of Public Hospital District No. 1 of Chelan County, Washington, at a Regular Open Public Meeting of the Board on the 23 day of August, 2023, the following Commissioners being present and voting in favor of this resolution.

Board President, Thomas Baranouskas

Board Vice President, Bruce Williams

Commissioner Mall Boyd

Commissioner Jessica Kendall

Commissioner Gustavo Montoya

## **RESOLUTION NO. 2023-09**

#### CHELAN COUNTY PUBLIC HOSPITAL DISTRICT NO. 1 CHELAN COUNTY, WASHINGTON dba CASCADE MEDICAL CENTER

A RESOLUTION of the Board of Commissioners of Public Hospital District No. 1 of Chelan County, Washington (the "District"), relating to the finances of the District; authorizing the surplus of equipment identified by the following descriptions:

Description	Serial Number	CM Asset Tag #	Market Value	Recommendation
Garbage Disposal	50830/ Model 200	None	\$0	Scrap Yard

**WHEREAS**, the members of the commission approved a motion for the surplus of equipment at a regular meeting of the board on August 23, 2023.

**WHEREAS**, the members of the commission of the district, after due consideration, declare that the above equipment is surplus to the needs of the district, agree to surplus and sell or dispose the equipment listed above.

BE IT RESOLVED BY THE COMMISSION OF PUBLIC HOSPITAL DISTRICT NO 1, CHELAN COUNTY, WASHINGTON, AS FOLLOWS:

It is hereby found and declared that the equipment be surplused.

ADOPTED AND APPROVED by the Board of Commissioners of Public Hospital District No. 1 of Chelan County, Washington, at a Regular Open Public Meeting of the Board on the 23 day of August, 2023, the following Commissioners being present and voting in favor of this resolution.

Board President, Thomas Baranouskas

Board Vice President, Bruce Williams

Commissioner Mall Boyd

Commissioner Jessica Kendall

Commissioner Gustavo Montoya

## Accompanying Notes for the July 2023 Financial Statements

#### July Financial Statements – Current Month Summary

July Gross patient revenue of \$3,064,000 is (\$401,000) less than the budgeted amount of \$3,465,000. The contractual allowance for July is \$1,232,000, which is \$198,000 less than the budgeted amount of \$1,430,000. We posted a net margin of (\$138,000) for July, which is (\$245,000) less than the budgeted net margin of \$107,000. Our cash receipts totaled \$1,989,000 in July compared to a budgeted cash receipt total of \$1,763,000.

#### July Year-To-Date Summary

Our year-to-date net margin of (\$1,177,000) is (\$510,000) below the budgeted net margin of (\$667,000). Through July, Swing Bed, Ambulance and Laboratory, and Clinic volumes remain below year-to-date budgeted volumes. CT, Acute and Rehab Services see volumes higher than budgeted. Cash receipts yearto-date total \$16,208,000 compared to a budgeted amount of \$13,898,000. The July month end cash balance of \$13,621,000 was ahead of the budgeted cash balance of \$12,034,000 by \$1,587,000.

#### Specific Revenue and Expense Variances

- 1. Professional fees are over budget by (\$90,000) in July due to ED registry nurses, Admin Consulting for Clinic Practice Share and Fiscal Services Audit and Accounting fees.
- 2. Purchased Services expenses over budget by (\$69,000) for July due to IT expense for Centricity, Business Office support, the timing of Ambulance expenses and Radiology staffing.

#### Patient Statistics

Acute and CT volumes were well above budgeted volumes for July, while Swing Bed, Radiology and Clinic saw volumes below budgeted volumes.

#### Cash Receipts

Cash collections of \$1,863,000 in July on patient accounts were above the budgeted patient account collections of \$1,716,000 by \$147,000. For the year 2023 our cash receipts on patient accounts are \$1,868,000 greater than budgeted cash receipts

#### **Balance Sheet**

Our Balance Sheet shows a decrease in cash balances in July of (\$392,000).

#### Accounts Receivable

Days in Net Accounts Receivable increased from 64.3 days in June to 70.0 days in July and Gross Accounts Receivable has increased by \$763,000 from June.

#### Contractual Allowances

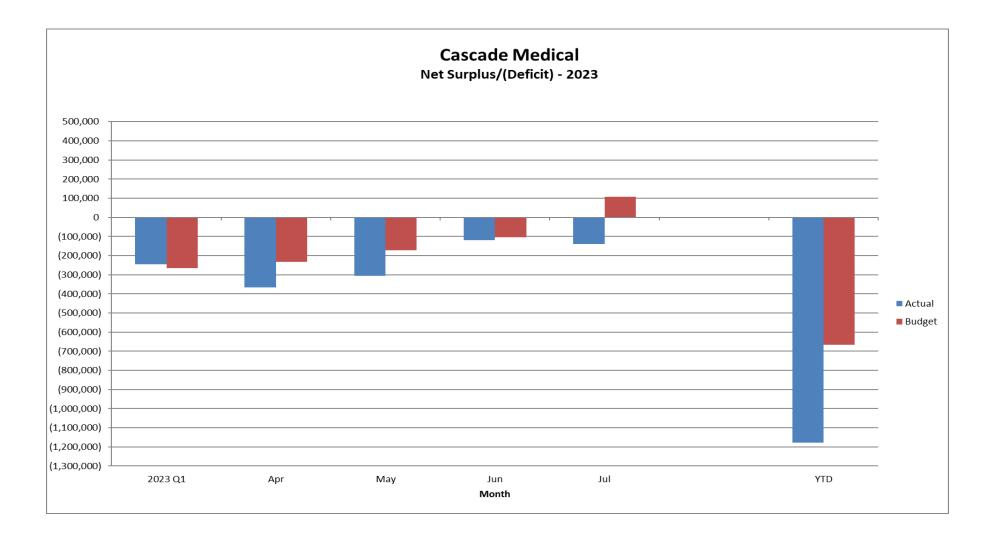
Our Contractual Allowance for July is 40.2% of Gross Revenues, while our overall Contractual Allowance is 43% of Gross Accounts Receivable.

#### Final comments

As we are now over midway through the budget year, we have two areas where we are well over budget in 2023, both the Professional Fees and Purchased Services. While these expenses have been significant, we have still been able to grow our cash balances.

We have experienced a lag in our revenue recognition, with over \$660,000 in charges for service dates prior to August 1, 2023, that have yet to be recognized as revenue as of the end of July. We will see a substantial amount of this revenue recognized in August. The delay was partially the result of staff out of the office but primarily due to reduced workflow by coding services purchased from an outside vendor. We are working with the vendor to ensure that this work is completed in a timely manner going forward.

The Operating Budget work is well underway, and we continue to work with a consultant on our payor contracts.



## Cascade Medical Center Financial Performance Summary Year-to-Date - July, 2023

000's omitted

	YTD July
Net Margin	
Actual	(1,177)
Budget	(667)
Better (Worse) than Budget	(510)
Variance Analysis - favorable vs (unfavorable)	
Gross Revenue - sBed (\$404); Lab (\$336);Amb (\$294); ED (\$259);Clinic (\$144); CT \$211 Contractual Allowances	(1,103) 1,323
Net Patient Revenue	221
Other Operating Revenue	305
Total Operating Revenue	525
Expenses	
Salaries & Benefits	21
Prof. Fees - Informatics (\$253); Admin (\$115); Clin Prov (\$33); ED Prov (\$31)	(560)
Supplies	(29)
Purchased Services/Repairs - IT (\$107);Plant (\$96); BusOff (\$81); Rad (\$80)	(402)
Other Operating Expenses - Bank Charges (\$55); Excise Tax (\$33)	(75)
Total Operating Expenses	(1,045)
Non-Operating Revenues & Expenses	10
Actuals Better/(worse) than Budget	(510)

# Cascade Medical Center Statement of Revenues, Expenses and Net Income

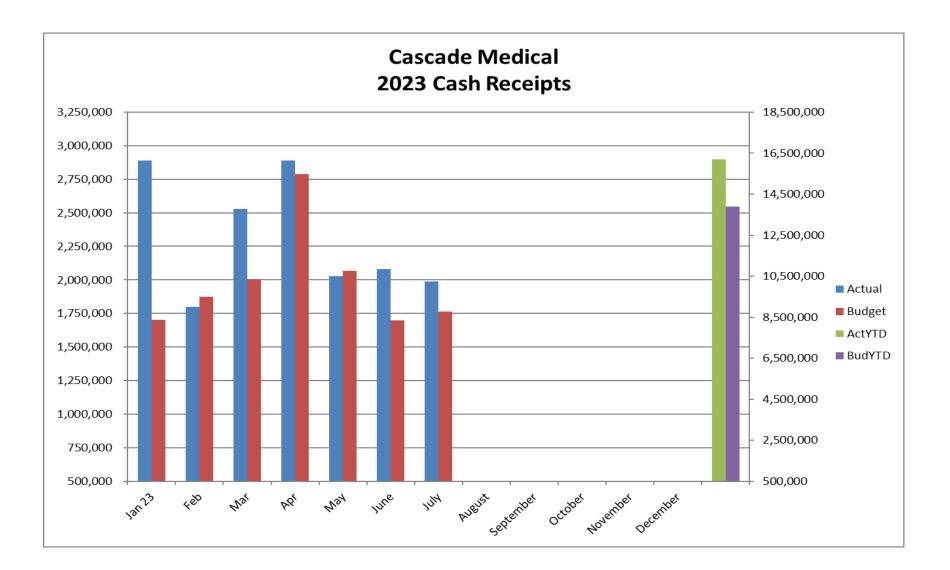
For the Month Ending July 31, 2023

		<b>Current Period</b>			- Year-to-Date		
	Actual	Budget	Variance	Actual	Budget	Variance	Prior YTD
Operating revenues							
Net Patient Revenue	1,832,731	2,034,808	(202,077)	12,701,069	12,480,472	220,597	10,611,089
Grants, Contribs, Other Op Revenue	111,369	31,665	79,704	719,015	414,253	304,762	384,582
Tax Levies, unrestricted	149,665	149,665		1,047,655	1,047,655		1,013,516
Total Operating Revenue	2,093,765	2,216,138	(122,373)	14,467,739	13,942,380	525,359	12,009,187
Operating expenses							
Salaries & Benefits	1,428,240	1,513,427	85,187	10,270,030	10,291,213	21,183	9,630,812
Professional fees	182,179	92,455	(89,724)	1,240,035	680,116	(559,919)	570,239
Supplies	189,188	163,918	(25,270)	1,120,762	1,091,578	(29,184)	1,042,374
Purchased services	161,556	105,061	(56 <i>,</i> 495)	1,191,052	789,068	(401,984)	1,184,213
Depreciation	166,550	169,956	3,406	1,165,861	1,189,692	23,831	1,057,603
Other Operating Expenses	185,249	143,392	(41,857)	1,222,669	1,123,914	(98,755)	1,026,904
Total operating expenses	2,312,963	2,188,209	(124,754)	16,210,408	15,165,581	(1,044,827)	14,512,145
Operating gain / (loss)	(219,198)	27,929	(247,127)	(1,742,670)	(1,223,201)	(519,469)	(2,502,958)
Nonoperating revenues (expenses)							
Tax Levies, restricted	108,294	108,294	-	758,058	758,058	-	707,112
Interest expense on bonds	(27,214)	(27,214)	-	(190,498)	(190,498)	-	(202,707)
Other Non-Operating rev (exp)	(124)	(1,673)	1,549	(2,073)	(11,711)	9,638	(11,819)
Total nonoperating rev (exp), net	80,956	79,407	1,549	565,487	555,849	9,638	492,586
Net Income	(138,241)	107,336	(245,577)	(1,177,183)	(667,352)	(509,831)	(2,010,372)

#### Cascade Medical Center Statement of Revenues, Expenses and Net Income

For the Month Ending July 31, 2023

			Current Period -			- Year-to-Date		
		Actual	Budget	Variance	Actual	Budget	Variance	Prior YTD
Operating revenues								
Gross Patient	t Revenue	3,064,486	3,465,148	(400,662)	19,485,434	20,588,148	(1,102,714)	16,659,792
less:								
Cor	ntractual Allowances	1,055,155	1,260,548	205,393	5,811,641	7,098,856	1,287,215	5,420,820
Res	serve for Bad Debts	125,658	121,280	(4,378)	692,110	720,586	28,477	482,272
Res	serve for Financial Assistance	50,942	48,512	(2,430)	280,615	288,234	7,619	145,611
Тс	otal Deductions from Revenue	1,231,755	1,430,340	198,585	6,784,365	8,107,676	1,323,311	6,048,703
Net Patient F	Revenue	1,832,731	2,034,808	(202,077)	12,701,069	12,480,472	220,597	10,611,089
Gra	ants, Contributions	10,000	2,100	7,900	49,648	123,298	(73,651)	157,622
Oth	ner Operating Revenue	101,369	29,565	71,804	669,368	290,955	378,413	226,960
Тах	Levies, unrestricted	149,665	149,665	-	1,047,655	1,047,655	-	1,013,516
Total Operat	ing Revenue	2,093,765	2,216,138	(122,373)	14,467,739	13,942,380	525,359	12,009,187
Operating expenses								
Sala	aries and wages	1,209,076	1,235,539	26,463	8,401,077	8,352,566	(48,511)	7,919,890
Em	ployee benefits	219,164	277,888	58,724	1,868,953	1,938,647	69,694	1,710,922
Pro	ofessional fees	182,179	92 <i>,</i> 455	(89,724)	1,240,035	680,116	(559,919)	570,239
Sur	oplies	189,188	163,918	(25,270)	1,120,762	1,091,578	(29,184)	1,042,374
Uti	lities	31,534	21,863	(9,671)	161,728	164,848	3,121	159,299
Rer	pairs and maintenance	12,520	25,473	12,953	236,791	161,011	(75,780)	149,815
	rchased services	149,037	79,588	(69,449)	954,261	628,057	(326,204)	1,034,398
	ntinuing medical education	-	1,417	1,417	6,339	9,915	3,576	3,021
	ner expenses	11,685	2,606	(9,079)	78,598	57,484	(21,114)	57,710
	es and subscriptions	77,445	58,984	(18,461)	474,389	456,855	(17,534)	138,140
	ivel / training / meetings	2,231	5,648	3,417	92,265	58,246	(34,019)	60,144
	ases and rentals	15,085	13,624	(1,461)	114,772	95,700	(19,072)	91,413
	preciation	166,550	169,956	3,406	1,165,861	1,189,692	23,831	1,057,603
,	enses and taxes	15,425	18,809	3,384	135,160	137,194	2,034	361,864
	urance	30,519	19,074	(11,445)	150,136	134,103	(16,033)	142,190
	erest	1,326	1,367	41	9,282	9,569	288	13,123
Total operati		2,312,963	2,188,209	(124,754)	16,210,408	15,165,581	(1,044,827)	14,512,145
Operating gain / (los	ss)	(219,198)	27,929	(247,127)	(1,742,670)	(1,223,201)	(519,469)	(2,502,958
Nonoperating reven	ues (expenses)							
Тах	Levies, restricted	108,294	108,294	-	758,058	758,058	-	707,112
Inte	erest expense on bond financing	(27,214)	(27,214)	-	(190,498)	(190,498)	-	(202,707
Gai	in (loss) on disposal of equipment	-	-	-	4,000	-	4,000	-
Inv	estment income	1,646	96	1,550	6,312	672	5,640	566
Net	t of bond premium/amortization	(1,769)	(1,769)	(0)	(12,385)	(12,383)	(2)	(12,385
	RES Funds	-	-	-	-	-	-	-
PPI	P Loan Proceeds	-	-	-	-	-	-	-
Total nonope	erating revenues (expenses), net	80,956	79,407	1,549	565,487	555,849	9,638	492,586
Net Income		(138,241)	107,336	(245,577)	(1,177,183)	(667,352)	(509,831)	(2,010,372)



#### Cascade Medical Statistics Summary - 2023

	YTD 2022						2023 Act	2023 Bud	Act/Bud	2023 Act	2023 Act	2023 Bud	2023 Bud	Act/Bud
	avg/mo	mar 23	apr	may	jun	jul	mo	mo	% var	YTD Tot	avg/mo	YTD Tot	avg/mo	% var
Acute Care	17	15	24	25	26	18	18	16	10.3%	146	21	129	18	13.1%
Swing Bed	85	49	66	59	66	61	61	96	-36.2%	474	68	620	89	-23.6%
Laboratory tests	2,700	2,285	3,001	3,110	2,746	3,080	3,080	3,062	0.6%	19,492	2,785	20,534	2,933	-5.1%
Radiology exams	270	301	306	356	316	319	319	395	-19.2%	2,183	312	2,163	309	0.9%
CT scans	97	115	89	125	128	157	157	121	29.8%	808	115	757	108	6.7%
ED visits	309	244	283	371	375	467	467	459	1.7%	2,317	331	2,273	325	1.9%
Ambulance runs	69	57	54	69	75	83	83	85	-2.4%	487	70	526	75	-7.4%
Clinic visits	979	1,197	1,091	1,167	1,139	1,087	1,087	1,226	-11.3%	7,724	1,103	8,081	1,154	-4.4%
Rehab procedures	2,028	2,169	2,227	2,232	2,540	2,282	2,282	2,176	4.9%	15,970	2,281	15,023	2,146	6.3%

#### Patient Statistics

	2022						2023							2023
Admits	YTD Mo Avg	Jan	Feb	March	April	Мау	June	July	Aug	Sept	Oct	Nov	Dec	•
Acute Care	2.9	5	2	5	7	6	7	55						12.4
Short Stay	1.4	-	4	5	3	4	3	5						3.4
Swing Bed	5.4	5	4	5	5	6	6	5						5.1
Respite Care	0.6	2	-	-	1	1	1	-						0.7
Total Admits	10.3	12	10	15	16	17	17	65						21.7
Patient Days														
Acute Care	12.7	19	6	15	24	25	26	18						19.0
Short Stay	1.5	1.2	5.1	4.5	4.5	4.6	5.9	5.2						4.4
Swing Bed	82.6	75	98	49	66	59	66	61						67.7
Respite Care	10.4	13	20	-	5	20	2	11						10.1
Total Patient Days	107.2	108.2	129.1	68.5	99.5	108.6	99.9	95.2						101.3
Average Length of Stay Average Patients per Day	10.4 3.5	9.0 3.5	12.9 4.5	4.6 2.2	6.2 3.3	6.4 3.5	5.9 3.3	1.5 3.1						6.6 3.3
Worked FTEs	-													#DIV/0!
FTEs (W/ Non-Working Pay*)	-													#DIV/0!
Laboratory (tests)	2,700	2,875	2,395	2,285	3,001	3,110	2,746	3,080						2,785
Radiology (tests)	239	253	245	231	254	292	272	267						259
Mammography (tests)	24	35	28	42	32	49	35	40						37
Cardiac Diagnostics	75	84	74	79	102	114	70	91						88
CT (Scans)	97	112	82	115	89	125	128	157						115
DXA (Scans)	7	17	7	28	20	15	9	12						15
PT (services billed)	1,598	1,778	1,645	1,764	1,686	1,735	1,960	1,908						1,782
ER (visits/procedures)	312	324	253	244	283	371	375	467						331
Ambulance (runs)	69	88	61	57	54	69	75	83						70
Clinic (visits)	961	1,051	976	1,197	1,091	1,167	1,139	1,087						1,101
Occupational Therapy	397	516	446	364	469	445	521	299						437
Speech Therapy	33	69	66	41	72	52	59	75						62
Endoscopy Procedures	6	7	22	20	13	12	5	22						14
							2023							2023
REVENUE COMPARISON	2022													
REVENUE COMPARISON	2022	lon	Eab	Marah	Anril	Mov		lubz	Aug	Sont		Nov	Dee	
	YTD Mo Avg	Jan	Feb	March	April	May	June	July	Aug	Sept	Oct	Nov	Dec	YTD Mo Avg
Acute Care	<b>YTD Mo Avg</b> \$ 39,917	\$ 122,267	\$ (28,105)	\$ 44,978	\$ 104,755	\$ 25,923	June \$ 120,085	\$ 345	Aug	Sept	Oct	Nov	Dec	\$ 55,750
Acute Care Short Stay	<b>YTD Mo Avg</b> \$ 39,917 4,660	\$ 122,267 3,846	\$ (28,105) 15,659		\$ 104,755 13,764	\$ 25,923 13,795	<b>June</b> \$ 120,085 18,260	\$ 345 15,897	Aug	Sept	Oct	Nov	Dec	\$ 55,750 13,712
Acute Care Short Stay Respite Care	<b>YTD Mo Avg</b> \$ 39,917 4,660 1,463	\$ 122,267 3,846 5,785	\$ (28,105) 15,659 14,960	\$ 44,978 14,765 -	\$ 104,755 13,764 445	\$ 25,923 13,795 9,180	<b>June</b> \$ 120,085 18,260 6,600	\$ 345 15,897 7,150	Aug	Sept	Oct	Νον	Dec	\$ 55,750 13,712 6,303
Acute Care Short Stay Respite Care Swing Bed	YTD Mo Avg \$ 39,917 4,660 1,463 200,489	\$ 122,267 3,846 5,785 144,900	\$ (28,105) 15,659 14,960 272,895	\$ 44,978 14,765 - 118,335	\$ 104,755 13,764 445 113,505	\$ 25,923 13,795 9,180 176,295	June \$ 120,085 18,260 6,600 108,675	\$ 345 15,897 7,150 198,030	Aug	Sept	Oct	Nov	Dec	\$ 55,750 13,712 6,303 161,805
Acute Care Short Stay Respite Care Swing Bed Central Supply	<b>YTD Mo Avg</b> \$ 39,917 4,660 1,463 200,489 31,085	\$ 122,267 3,846 5,785 144,900 18,694	\$ (28,105) 15,659 14,960 272,895 13,789	\$ 44,978 14,765 - 118,335 15,385	\$ 104,755 13,764 445 113,505 20,622	\$ 25,923 13,795 9,180 176,295 26,042	<b>June</b> \$ 120,085 18,260 6,600 108,675 27,275	\$ 345 15,897 7,150 198,030 23,260	Aug	Sept	Oct	Νον	Dec	\$ 55,750 13,712 6,303 161,805 20,724
Acute Care Short Stay Respite Care Swing Bed Central Supply Laboratory	YTD Mo Avg \$ 39,917 4,660 1,463 200,489 31,085 324,950	\$ 122,267 3,846 5,785 144,900 18,694 323,582	\$ (28,105) 15,659 14,960 272,895 13,789 273,385	\$ 44,978 14,765 - 118,335 15,385 356,070	\$ 104,755 13,764 445 113,505 20,622 356,554	\$ 25,923 13,795 9,180 176,295 26,042 343,528	<b>June</b> \$ 120,085 18,260 6,600 108,675 27,275 297,314	\$ 345 15,897 7,150 198,030 23,260 339,080	Aug	Sept	Oct	Νον	Dec	\$ 55,750 13,712 6,303 161,805 20,724 327,073
Acute Care Short Stay Respite Care Swing Bed Central Supply Laboratory Cardiac Diagnostics	YTD Mo Avg \$ 39,917 4,660 1,463 200,489 31,085 324,950 19,675	<ul> <li>\$ 122,267</li> <li>3,846</li> <li>5,785</li> <li>144,900</li> <li>18,694</li> <li>323,582</li> <li>24,824</li> </ul>	\$ (28,105) 15,659 14,960 272,895 13,789 273,385 23,326	\$ 44,978 14,765 - 118,335 15,385 356,070 25,498	\$ 104,755 13,764 445 113,505 20,622 356,554 33,963	\$ 25,923 13,795 9,180 176,295 26,042 343,528 38,007	June \$ 120,085 18,260 6,600 108,675 27,275 297,314 26,770	\$ 345 15,897 7,150 198,030 23,260 339,080 26,196	Aug	Sept	Oct	Νον	Dec	\$ 55,750 13,712 6,303 161,805 20,724 327,073 28,369
Acute Care Short Stay Respite Care Swing Bed Central Supply Laboratory Cardiac Diagnostics CT	YTD Mo Avg \$ 39,917 4,660 1,463 200,489 31,085 324,950 19,675 309,144	\$ 122,267 3,846 5,785 144,900 18,694 323,582 24,824 382,550	\$ (28,105) 15,659 14,960 272,895 13,789 273,385 23,326 289,072	\$ 44,978 14,765 - 118,335 15,385 356,070 25,498 376,137	\$ 104,755 13,764 445 113,505 20,622 356,554 33,963 340,517	\$ 25,923 13,795 9,180 176,295 26,042 343,528 38,007 414,505	June \$ 120,085 18,260 6,600 108,675 27,275 297,314 26,770 427,780	\$ 345 15,897 7,150 198,030 23,260 339,080 26,196 556,372	Aug	Sept	Oct	Νον	Dec	\$ 55,750 13,712 6,303 161,805 20,724 327,073 28,369 398,133
Acute Care Short Stay Respite Care Swing Bed Central Supply Laboratory Cardiac Diagnostics CT Radiology	YTD Mo Avg \$ 39,917 4,660 1,463 200,489 31,085 324,950 19,675 309,144 111,736	\$ 122,267 3,846 5,785 144,900 18,694 323,582 24,824 382,550 126,184	\$ (28,105) 15,659 14,960 272,895 13,789 273,385 23,326 289,072 121,002	\$ 44,978 14,765 - 118,335 15,385 356,070 25,498 376,137 126,516	\$ 104,755 13,764 445 113,505 20,622 356,554 33,963 340,517 141,478	\$ 25,923 13,795 9,180 176,295 26,042 343,528 38,007 414,505 148,047	June \$ 120,085 18,260 6,600 108,675 27,275 297,314 26,770 427,780 138,459	\$ 345 15,897 7,150 198,030 23,260 339,080 26,196 556,372 128,102	Aug	Sept	Oct	Νον	Dec	\$ 55,750 13,712 6,303 161,805 20,724 327,073 28,369 398,133 132,827
Acute Care Short Stay Respite Care Swing Bed Central Supply Laboratory Cardiac Diagnostics CT Radiology Mammography	YTD Mo Avg \$ 39,917 4,660 1,463 200,489 31,085 324,950 19,675 309,144 111,736 13,407	<ul> <li>\$ 122,267</li> <li>3,846</li> <li>5,785</li> <li>144,900</li> <li>18,694</li> <li>323,582</li> <li>24,824</li> <li>382,550</li> <li>126,184</li> <li>17,620</li> </ul>	\$ (28,105) 15,659 14,960 272,895 13,789 273,385 23,326 289,072 121,002 18,493	\$ 44,978 14,765 - 118,335 15,385 356,070 25,498 376,137 126,516 25,513	\$ 104,755 13,764 445 113,505 20,622 356,554 33,963 340,517 141,478 20,365	\$ 25,923 13,795 9,180 176,295 26,042 343,528 38,007 414,505 148,047 26,363	June \$ 120,085 18,260 6,600 108,675 27,275 297,314 26,770 427,780 138,459 21,660	\$ 345 15,897 7,150 198,030 23,260 339,080 26,196 556,372 128,102 18,493	Aug	Sept	Oct	Νον	Dec	\$ 55,750 13,712 6,303 161,805 20,724 327,073 28,369 398,133 132,827 21,215
Acute Care Short Stay Respite Care Swing Bed Central Supply Laboratory Cardiac Diagnostics CT Radiology Mammography Pharmacy	YTD Mo Avg \$ 39,917 4,660 1,463 200,489 31,085 324,950 19,675 309,144 111,736 13,407 114,611	\$ 122,267 3,846 5,785 144,900 18,694 323,582 24,824 382,550 126,184	\$ (28,105) 15,659 14,960 272,895 13,789 273,385 23,326 289,072 121,002 18,493 87,704	\$ 44,978 14,765 - 118,335 15,385 356,070 25,498 376,137 126,516	\$ 104,755 13,764 445 113,505 20,622 356,554 33,963 340,517 141,478 20,365 150,174	\$ 25,923 13,795 9,180 176,295 26,042 343,528 38,007 414,505 148,047 26,363 157,323	June \$ 120,085 18,260 6,600 108,675 27,275 297,314 26,770 427,780 138,459	\$ 345 15,897 7,150 198,030 23,260 339,080 26,196 556,372 128,102	Aug	Sept	Oct	Νον	Dec	\$ 55,750 13,712 6,303 161,805 20,724 327,073 28,369 398,133 132,827
Acute Care Short Stay Respite Care Swing Bed Central Supply Laboratory Cardiac Diagnostics CT Radiology Mammography Pharmacy Respiratory Therapy	YTD Mo Avg \$ 39,917 4,660 1,463 200,489 31,085 324,950 19,675 309,144 111,736 13,407 114,611 82	\$ 122,267 3,846 5,785 144,900 18,694 323,582 24,824 382,550 126,184 17,620 132,753	\$ (28,105) 15,659 14,960 272,895 13,789 273,385 23,326 289,072 121,002 18,493 87,704	\$ 44,978 14,765 - 118,335 15,385 356,070 25,498 376,137 126,516 25,513 19,768	\$ 104,755 13,764 445 113,505 20,622 356,554 33,963 340,517 141,478 20,365 150,174	\$ 25,923 13,795 9,180 176,295 26,042 343,528 38,007 414,505 148,047 26,363 157,323	June \$ 120,085 18,260 6,600 108,675 27,275 297,314 26,770 427,780 138,459 21,660 90,176	\$ 345 15,897 7,150 198,030 23,260 339,080 26,196 556,372 128,102 18,493 121,354	Aug	Sept	Oct	Νον	Dec	\$ 55,750 13,712 6,303 161,805 20,724 327,073 28,369 398,133 132,827 21,215 133,322
Acute Care Short Stay Respite Care Swing Bed Central Supply Laboratory Cardiac Diagnostics CT Radiology Mammography Pharmacy Respiratory Therapy Physical Therapy	YTD Mo Avg \$ 39,917 4,660 1,463 200,489 31,085 324,950 19,675 309,144 111,736 13,407 114,611 82 162,786	\$ 122,267 3,846 5,785 144,900 18,694 323,582 24,824 382,550 126,184 17,620 132,753 - 179,529	\$ (28,105) 15,659 14,960 272,895 13,789 273,385 23,326 289,072 121,002 18,493 87,704 - 180,871	\$ 44,978 14,765 - 118,335 15,385 356,070 25,498 376,137 126,516 25,513 193,768 - 178,606	\$ 104,755 13,764 445 113,505 20,622 356,554 33,963 340,517 141,478 20,365 150,174 - 186,602	\$ 25,923 13,795 9,180 176,295 26,042 343,528 38,007 414,505 148,047 26,363 157,323 - 187,312	June \$ 120,085 18,260 6,600 108,675 27,275 297,314 26,770 427,780 138,459 21,660 90,176 - 210,686	\$ 345 15,897 7,150 198,030 23,260 339,080 26,196 556,372 128,102 18,493 121,354 210,456	Aug	Sept	Oct	Νον	Dec	\$ 55,750 13,712 6,303 161,805 20,724 327,073 28,369 398,133 132,827 21,215 133,322 - 190,580
Acute Care Short Stay Respite Care Swing Bed Central Supply Laboratory Cardiac Diagnostics CT Radiology Mammography Pharmacy Respiratory Therapy Physical Therapy Emergency Room	YTD Mo Avg \$ 39,917 4,660 1,463 200,489 31,085 324,950 19,675 309,144 111,736 13,407 114,611 82 162,786 517,145	\$ 122,267 3,846 5,785 144,900 18,694 323,582 24,824 382,550 126,184 17,620 132,753 - 179,529 595,285	\$ (28,105) 15,659 14,960 272,895 13,789 273,385 23,326 289,072 121,002 18,493 87,704 - 180,871 566,371	\$ 44,978 14,765 - 118,335 356,070 25,498 376,137 126,516 25,513 193,768 - 178,606 592,177	\$ 104,755 13,764 445 113,505 20,622 356,554 33,963 340,517 141,478 20,365 150,174 - 186,602 573,591	\$ 25,923 13,795 9,180 176,295 26,042 343,528 38,007 414,505 148,047 26,363 157,323 - 187,312 705,793	June \$ 120,085 18,260 6,600 108,675 27,275 297,314 26,770 427,780 138,459 21,660 90,176 - 210,686 824,147	\$ 345 15,897 7,150 198,030 23,260 339,080 26,196 556,372 128,102 18,493 121,354 210,456 761,154	Aug	Sept	Oct	Νον	Dec	\$ 55,750 13,712 6,303 161,805 20,724 327,073 28,369 398,133 132,827 21,215 133,322 - 190,580 659,788
Acute Care Short Stay Respite Care Swing Bed Central Supply Laboratory Cardiac Diagnostics CT Radiology Mammography Pharmacy Respiratory Therapy Physical Therapy Emergency Room Ambulance	YTD Mo Avg \$ 39,917 4,660 1,463 200,489 31,085 324,950 19,675 309,144 111,736 13,407 114,611 82 162,786 517,145 219,466	\$ 122,267 3,846 5,785 144,900 18,694 323,582 24,824 382,550 126,184 17,620 132,753 - 179,529 595,285 164,881	\$ (28,105) 15,659 14,960 272,895 13,789 273,385 23,326 289,072 121,002 18,493 87,704 - - 180,871 566,371 244,598	\$ 44,978 14,765 - 118,335 15,385 356,070 25,498 376,137 126,516 25,513 193,768 - 78,606 592,177 225,217	\$ 104,755 13,764 445 113,505 20,622 356,554 33,963 340,517 141,478 20,365 150,174 - 186,602 573,591 178,209	\$ 25,923 13,795 9,180 176,295 26,042 343,528 38,007 414,505 148,047 26,363 157,323 - - 187,312 705,793 239,989	June \$ 120,085 18,260 6,600 108,675 27,275 297,314 26,770 427,780 138,459 21,660 90,176 - 210,686 824,147 306,725	\$ 345 15,897 7,150 198,030 23,260 339,080 26,196 556,372 128,102 18,493 121,354 210,456 761,154 215,014	Aug	Sept	Oct	Νον	Dec	\$ 55,750 13,712 6,303 161,805 20,724 327,073 28,369 398,133 132,827 21,215 133,322 - 190,580 659,788 224,948
Acute Care Short Stay Respite Care Swing Bed Central Supply Laboratory Cardiac Diagnostics CT Radiology Mammography Pharmacy Respiratory Therapy Physical Therapy Emergency Room	YTD Mo Avg \$ 39,917 4,660 1,463 200,489 31,085 324,950 19,675 309,144 111,736 13,407 114,611 82 162,786 517,145	\$ 122,267 3,846 5,785 144,900 18,694 323,582 24,824 382,550 126,184 17,620 132,753 - 179,529 595,285	\$ (28,105) 15,659 14,960 272,895 13,789 273,385 23,326 289,072 121,002 18,493 87,704 - 180,871 566,371	\$ 44,978 14,765 - 118,335 356,070 25,498 376,137 126,516 25,513 193,768 - 178,606 592,177	\$ 104,755 13,764 445 113,505 20,622 356,554 33,963 340,517 141,478 20,365 150,174 - 186,602 573,591	\$ 25,923 13,795 9,180 176,295 26,042 343,528 38,007 414,505 148,047 26,363 157,323 - 187,312 705,793	June \$ 120,085 18,260 6,600 108,675 27,275 297,314 26,770 427,780 138,459 21,660 90,176 - 210,686 824,147	\$ 345 15,897 7,150 198,030 23,260 339,080 26,196 556,372 128,102 18,493 121,354 210,456 761,154	Aug	Sept	Oct	Νον	Dec	\$ 55,750 13,712 6,303 161,805 20,724 327,073 28,369 398,133 132,827 21,215 133,322 - 190,580 659,788 224,948
Acute Care Short Stay Respite Care Swing Bed Central Supply Laboratory Cardiac Diagnostics CT Radiology Mammography Pharmacy Respiratory Therapy Physical Therapy Emergency Room Ambulance	YTD Mo Avg \$ 39,917 4,660 1,463 200,489 31,085 324,950 19,675 309,144 111,736 13,407 114,611 82 162,786 517,145 219,466	\$ 122,267 3,846 5,785 144,900 18,694 323,582 24,824 382,550 126,184 17,620 132,753 - 179,529 595,285 164,881	\$ (28,105) 15,659 14,960 272,895 13,789 273,385 23,326 289,072 121,002 18,493 87,704 - - 180,871 566,371 244,598	\$ 44,978 14,765 - 118,335 15,385 356,070 25,498 376,137 126,516 25,513 193,768 - 78,606 592,177 225,217	\$ 104,755 13,764 445 113,505 20,622 356,554 33,963 340,517 141,478 20,365 150,174 - 186,602 573,591 178,209	\$ 25,923 13,795 9,180 176,295 26,042 343,528 38,007 414,505 148,047 26,363 157,323 - - 187,312 705,793 239,989	June \$ 120,085 18,260 6,600 108,675 27,275 297,314 26,770 427,780 138,459 21,660 90,176 - 210,686 824,147 306,725	\$ 345 15,897 7,150 198,030 23,260 339,080 26,196 556,372 128,102 18,493 121,354 210,456 761,154 215,014	Aug	Sept	Oct	Νον	Dec	\$ 55,750 13,712 6,303 161,805 20,724 327,073 28,369 398,133 132,827 21,215 133,322 - 190,580 659,788 224,948 277,499
Acute Care Short Stay Respite Care Swing Bed Central Supply Laboratory Cardiac Diagnostics CT Radiology Mammography Pharmacy Respiratory Therapy Physical Therapy Emergency Room Ambulance Clinic	YTD Mo Avg \$ 39,917 4,660 1,463 200,489 31,085 324,950 19,675 309,144 111,736 13,407 114,611 82 162,786 517,145 219,466 229,238	\$ 122,267 3,846 5,785 144,900 18,694 323,582 24,824 382,550 126,184 17,620 132,753 - 179,529 595,285 164,881 206,005	\$ (28,105) 15,659 14,960 272,895 13,789 273,385 23,326 289,072 121,002 18,493 87,704 - - 180,871 566,371 244,598 249,653	\$ 44,978 14,765 - 118,335 15,385 356,070 25,498 376,137 126,516 25,513 193,768 - 178,606 592,177 225,217 282,355	\$ 104,755 13,764 445 113,505 20,622 356,554 33,963 340,517 141,478 20,365 150,174 - 186,602 573,591 178,209 310,787	\$ 25,923 13,795 9,180 176,295 26,042 343,528 38,007 414,505 148,047 26,363 157,323 - - 187,312 705,793 239,989 259,199	June \$ 120,085 18,260 6,600 108,675 27,275 297,314 26,770 427,780 138,459 21,660 90,176 - 210,686 824,147 306,725 333,152	\$ 345 15,897 7,150 198,030 23,260 339,080 26,196 556,372 128,102 18,493 121,354 210,456 761,154 215,014 301,340	Aug	Sept	Oct	Νον	Dec	\$ 55,750 13,712 6,303 161,805 20,724 327,073 28,369 398,133 132,827 21,215 133,322 - - 190,580 659,788 224,948 227,499 52,099
Acute Care Short Stay Respite Care Swing Bed Central Supply Laboratory Cardiac Diagnostics CT Radiology Mammography Pharmacy Respiratory Therapy Physical Therapy Emergency Room Ambulance Clinic Occupational Therapy	YTD Mo Avg \$ 39,917 4,660 1,463 200,489 31,085 324,950 19,675 309,144 111,736 13,407 114,611 82 162,786 517,145 219,466 229,238 48,498	<ul> <li>\$ 122,267</li> <li>3,846</li> <li>5,785</li> <li>144,900</li> <li>18,694</li> <li>323,582</li> <li>24,824</li> <li>382,550</li> <li>126,184</li> <li>17,620</li> <li>132,753</li> <li>-</li> <li>179,529</li> <li>595,285</li> <li>164,881</li> <li>206,005</li> <li>52,920</li> </ul>	\$ (28,105) 15,659 14,960 272,895 13,789 273,385 23,326 289,072 121,002 18,493 87,704 - 180,871 566,371 244,598 249,653 59,886	\$ 44,978 14,765 - 118,335 15,385 356,070 25,498 376,137 126,516 25,513 193,768 - 178,606 592,177 225,217 282,355 44,284	\$ 104,755 13,764 445 113,505 20,622 356,554 33,963 340,517 141,478 20,365 150,174 - 186,602 573,591 178,209 310,787 52,754	\$ 25,923 13,795 9,180 176,295 26,042 343,528 38,007 414,505 148,047 26,363 157,323 - 187,312 705,793 239,989 259,199 54,713	June \$ 120,085 18,260 6,600 108,675 27,275 297,314 26,770 427,780 138,459 21,660 90,176 - 210,686 824,147 306,725 333,152 62,186	\$ 345 15,897 7,150 198,030 23,260 339,080 26,196 556,372 128,102 18,493 121,354 210,456 761,154 215,014 301,340 37,947	Aug	Sept	Oct	Νον	Dec	\$ 55,750 13,712 6,303 161,805 20,724 327,073 28,369 398,133 132,827 21,215 133,322 - - - - - - - - - - - - - - - - - -
Acute Care Short Stay Respite Care Swing Bed Central Supply Laboratory Cardiac Diagnostics CT Radiology Mammography Pharmacy Respiratory Therapy Physical Therapy Emergency Room Ambulance Clinic Occupational Therapy Outpatient Diagnostic Svcs	YTD Mo Avg \$ 39,917 4,660 1,463 200,489 31,085 324,950 19,675 309,144 111,736 13,407 114,611 82 162,786 517,145 219,466 229,238 48,498 19,069	\$ 122,267 3,846 5,785 144,900 18,694 323,582 24,824 382,550 126,184 17,620 132,753 - 179,529 595,285 164,881 206,005 52,920 14,952	\$ (28,105) 15,659 14,960 272,895 13,789 273,385 23,326 289,072 121,002 18,493 87,704 - 180,871 566,371 244,598 249,653 59,886 44,461	\$ 44,978 14,765 - 118,335 15,385 356,070 25,498 376,137 126,516 25,513 193,768 - 178,606 592,177 225,217 282,355 44,284 62,002	\$ 104,755 13,764 445 113,505 20,622 356,554 33,963 340,517 141,478 20,365 150,174 - 186,602 573,591 178,209 310,787 52,754 60,911	\$ 25,923 13,795 9,180 176,295 26,042 343,528 38,007 414,505 148,047 26,363 157,323 - 187,312 705,793 239,989 259,199 54,713 56,994	June \$ 120,085 18,260 6,600 108,675 27,275 297,314 26,770 427,780 138,459 21,660 90,176 - 210,686 824,147 306,725 333,152 62,186 58,978	\$ 345 15,897 7,150 198,030 23,260 339,080 26,196 556,372 128,102 18,493 121,354 210,456 761,154 215,014 301,340 37,947 75,290	Aug	Sept	Oct	Νον	Dec	\$ 55,750 13,712 6,303 161,805 20,724 327,073 28,369 398,133 132,827 21,215 133,322 - 190,580 659,788

### Increase (Decrease) in Cash and Cash Equivalents Cascade Medical Center For the Month Ending July 31, 2023

		<u>Jul-23</u>	<u>2023 YTD</u>	2022 YTD
Cash flows from operating activities				
Receipts from and on behalf of patients	\$	1,862,817	\$ 13,624,641	\$ 10,517,388
Other receipts	\$	40,949	\$ 418,143	\$ 315,222
Payments to & on behalf of employees	\$	(1,315,505)	\$ (8,886,565)	\$ (8,449,793)
Payments to suppliers and contractors	\$	(898,191)	\$ (6,162,369)	\$ (5,147,039)
Net cash gained / (used) in operating activities	\$	(309,930)	\$ (1,006,151)	\$ (2,764,222)
Cash flows from noncapital financing activities				
Taxation for maintenance and operations, EMS	\$	16,991	\$ 1,402,623	\$ 1,376,029
Noncapital grants and contributions	\$ \$	10,000	\$ 49,647	\$ 257,809
Net cash provided by noncapital financing activities	\$	26,991	\$ 1,452,271	\$ 1,633,838
Cash flows from capital and related financing activities				
Taxation for bond principal and interest	\$	6,180	\$ 381,999	\$ 360,371
Purchase of capital assets	\$	-	\$ (12,222)	\$ (154,706)
Payments toward construction in progress	\$	-	\$ (282,083)	\$ (167,844)
Proceeds from disposal of capital assets	\$	-	\$ 4,000	\$ -
Proceeds from long-term debt	\$	-	\$ -	\$ -
Principle & Interest paid on long-term debt	\$ \$ \$	-	\$ (163,284)	\$ (173,749)
Bond maintenance & issuance costs		-	\$ -	\$ -
Capital grants and contributions	\$	-	\$ -	\$ 107,497
Net cash provided by capital and related financing activities	\$	6,180	\$ (71,591)	\$ (28,432)
Cash flows from investing activities				
Investment Income	\$	51,600	\$ 327,021	\$ 33,409
Net increase (decrease) in cash and cash equivalents	\$	(225,159)	\$ 701,550	\$ (1,125,406)
Cash and Cash equivalents, beginning of period	\$	13,845,914	\$ 12,919,205	\$ 12,895,031
Cash and cash equivalents, end of period	\$	13,620,755	\$ 13,620,755	\$ 11,769,625

#### Forecasted Statement of Cash Flows Cascade Medical Center For the year ending July 31, 2023

		Actual <u>1st Qtr</u>	Acutal <u>2nd Qtr</u>	Actual July	Forecast <u>August</u>	Forecast <u>September</u>	Forecast <u>3rd Qtr</u>		ctual/Forecast <u>Year End 2023</u>	Budget <u>2023</u>
Cash balance, beginning of period	\$	12,919,205 \$	14,269,736 \$	13,845,914 \$	13,620,755 \$	13,228,592 \$	13,845,914 \$	13,613,193 \$	12,919,205 \$	12,919,205
Cash available for operating needs	\$	12,707,225 \$	13,935,775 \$	13,056,281 \$	12,820,456 \$	12,419,865 \$	13,056,281 \$	12,775,115 \$	12,707,225	12,707,225
Cash restricted to debt service, other restricted funds	\$	211,980 \$	333,961 \$	789,633 \$	800,299 \$	808,727 \$	789,633 \$	838,078 \$	211,980	211,980
Cash flows from operating activities										
Receipts from and on behalf of patients	\$	6,595,932 \$	5,165,892 \$	1,862,817 \$	1,425,002 \$	2,066,903 \$	5,354,721 \$	6,872,431 \$	23,988,976 \$	21,346,379
Grant receipts	\$	35,993 \$	3,654 \$	10,000 \$	- \$	1,500 \$	11,500 \$	2,090 \$	53,237 \$	133,798
Other receipts	\$	168,890 \$	212,303 \$	40,949 \$	25,404 \$	12,585 \$	78,938 \$	89,939 \$	550,070 \$	403,985
Payments to or on behalf of employees	\$	(3,442,158) \$	(4,128,902) \$	(1,315,505) \$	(1,076,301) \$	(1,064,247) \$	(3,456,053) \$	(3,948,637) \$	(14,975,750) \$	(16,977,604)
Payments to suppliers and contractors	\$	(2,413,564) \$	(2,850,614) \$	(898,191) \$	(795,055) \$	(720,335) \$	(2,413,580) \$	(2,308,131) \$	(9,985,890) \$	(6,239,189)
Net cash provided by operating activities	\$	945,094 \$	(1,597,668) \$	(299,930) \$	(420,950) \$	296,406 \$	(424,474) \$	707,691 \$	(369,356) \$	(1,332,631)
Cash flows from noncapital financing activities Unencumbered M & O taxation Taxation for Emergency Medical Services Investment Income Donations Net cash provided by noncapital financing activities Proceeds from Long Term Debt Less Funds Expended for Capital Purchases	\$ \$ \$ \$ \$	- \$ 169,499 \$ 126,178 \$ - \$ 295,678 \$ (12,222) \$	- \$ 851,016 \$ 149,242 \$ - 1,000,258 \$ - (282,084)	- \$ 12,504 \$ 51,600 \$ 64,105 \$ \$	- \$ 11,471 \$ 17,023 \$ 28,494 \$ (8,135) \$	- \$ 40,022 \$ 18,822 \$ - \$ 58,844 \$ \$ - \$	- \$ 63,997 \$ 87,445 \$ - \$ 151,443 \$ - \$ (8,135) \$	246,325 \$ 722,608 \$ 90,954 \$ 67,269 \$ 1,127,155 \$ - \$ (93,804) \$	246,325 \$ 1,807,120 \$ 453,819 \$ 67,269 \$ 2,574,533 \$ - \$ (396,245) \$	243,957 1,795,981 44,952 90,000 2,174,890 - (554,448)
Increase/(decrease) in cash available for operations	\$	1,228,550 \$	(879,494) \$	(235,825) \$	(400,591) \$	355,250 \$	(281,166) \$	1,741,042 \$	1,808,932 \$	287,811
Cash available for operating needs	\$	13,935,775 \$	13,056,281 \$	12,820,456 \$	12,419,865 \$	12,775,115 \$	12,775,115 \$	14,516,157 \$	14,516,157 \$	12,995,036
Taxation for bond prin & int (incl encumbd M&O) Principle & Interest paid on long-term debt	\$	121,981 \$ \$	618,955 \$ (163,284)	10,667 \$	8,428 \$	29,351 \$ \$	48,446 \$ - \$	270,318 \$ (854,219) \$	1,059,701 \$ (1,017,503) \$	1,055,568 (1,065,568)
Restricted grants and contributions	\$	- \$	-			\$	- \$	- \$	-	
Increase/(decrease) in restricted cash	\$	121,981 \$	455,671 \$	10,667 \$	8,428 \$	29,351 \$	48,446 \$	(583,901) \$	42,197 \$	(10,000)
Cash restricted to debt service, other restricted funds	\$	333,961 \$	789,633 \$	800,299 \$	808,727 \$	838,078 \$	838,078 \$	254,177 \$	254,177 \$	201,980
Cash balance, end of period	\$	14,269,736 \$	13,845,914 \$	13,620,755 \$	13,228,592 \$	13,613,193 \$	13,613,193 \$	14,770,334 \$	14,770,334 \$	13,197,016

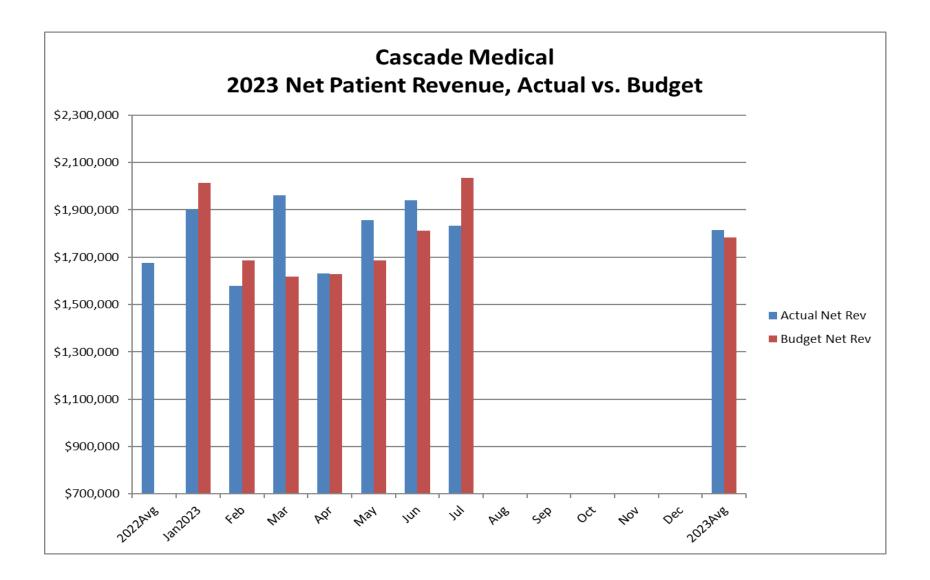
#### CASCADE MEDICAL CENTER EMERGENCY MEDICAL SERVICES - JULY, 2023

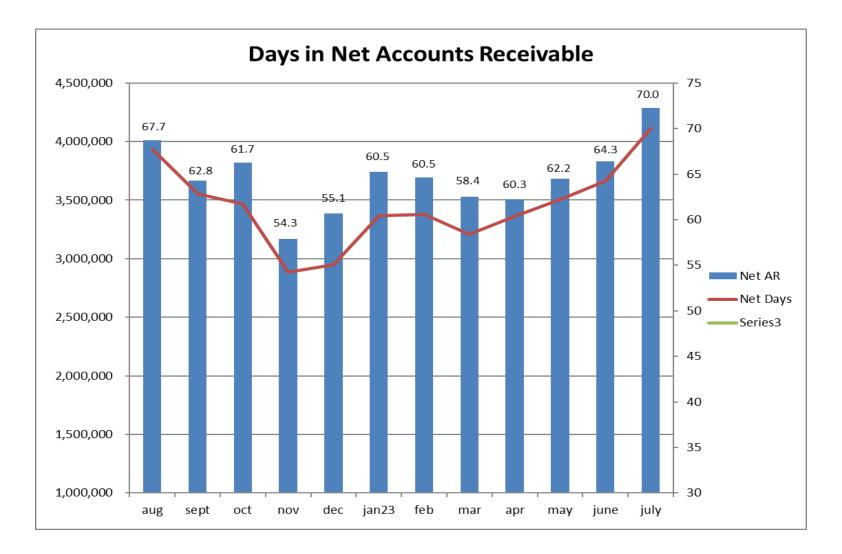
	EMERGEN	NCY ROOM	AMR	ULANCE	COMBINE	DEMERGENCY MED	ICAL SERVICES
VENUE	7/31/23	7/31/23 YTD	7/31/23	7/31/23 YTD	7/31/23	7/31/23 YTD	7/31/2022 YTD
PATIENT REVENUE	761,155	4,618,526	215,014	1,574,633	\$976,169	\$6,193,159	:
DEDUCTIONS FROM REVENUE							
CONTRACTUAL ALLOWANCE, BAD DEBT &							
CHARITY CARE	\$442,840	\$2,687,059	\$140,920	\$1,032,014	\$583,760	\$3,719,073	
NET PATIENT REVENUE	\$318,315	\$1,931,468	\$74,094	\$542,618	\$392,409	\$2,474,087	
OTHER OPERATING REVENUE	\$0	\$0	-	_	\$0	\$0	
TOTAL OPERATING REVENUE	\$318,315	\$1,931,468	\$74,094	\$542,618	\$392,409	\$2,474,087	
ERATING EXPENSES							
SALARIES AND WAGES	178,042	1,235,023	109,976	746,400	\$288,018	\$1,981,423	
EMPLOYEE BENEFITS	19,709	172,649	20,256	179,908	\$39,965	\$352,557	
PROFESSIONAL FEES	43,228	151,396	-	1,500	\$43,228	\$152,896	
SUPPLIES	14,313	49,514	2,010	52,280	\$16,322	\$101,793	
FUEL	-	-	2,005	13,914	\$2,005	\$13,914	
REPAIRS AND MAINT.	-	-	5,384	22,789	\$5,384	\$22,789	
PURCHASED SERVICES	3,673	20,517	13,756	112,477	\$17,429	\$132,995	
CONTINUING MEDICAL EDUCATION	-	902	-	8,477	\$0	\$9,379	
DUES	1,932	9,512	436	11,849	\$2,368	\$21,361	
OTHER EXPENSES	210	1,213	1,146	8,625	\$1,356	\$9,838	
LEASES / RENTALS	244	2,302	2,100	17,300	\$2,344	\$19,602	
	4,522	31,652	17,920	125,442	\$22,442	\$157,094	
	-	1,338	-	-	\$0	\$1,338	
	1,113	7,794	4,238	29,667	\$5,352	\$37,461	
OVERHEAD COSTS	182,038	1,352,688	86,187	640,438	\$268,226	\$1,993,125	
TOTAL OPERATING EXPENSES	\$449,024	\$3,036,500	\$265,415	\$1,971,065	\$714,438	\$5,007,564	
MARGIN ON OPERATIONS	(\$130,709)	(\$1,105,033)	(\$191,321)	(\$1,428,447)	(\$322,029)	(\$2,533,477)	
TAX REVENUE					\$149,665	\$1,047,655	
NET MARGIN WITH TAX REVENUE					(\$172,364)	(\$1,485,822)	
STATISTICS (ER - visits/procedures, AMB - billed runs) - 2023	467	2,317	83	487			
Total Ambulance Runs (includes unbillable runs)			117	701			
STATISTICS (ER - visits/procedures, AMB - billed runs) - 2022	452	2,181	97	485			
Total Ambulance Runs (includes unbillable runs)			144	726			

#### Cascade Medical Center Balance Sheet

As of July 31, 2023 and December 31, 2022

	Jul 2023	Dec 2022		Jul 2023	Dec 2022
ASSETS			LIABILITIES & FUND BALANCE		
Current Assets					
Cash and Cash Equivalents	589,777	879,569			
Savings Account	10,625,342	9,042,895	Current Liabilities		
Patient Account Receivable	7,518,876	6,045,511	Accounts Payable	382,485	592,145
less: Reserves for Contractual Allowances	(3,233,120)	(2,592,952)	Accrued Payroll	469,571	423,350
Inventories and Prepaid Expenses	332,713	330,878	Refunds Payable	1,285	8,112
Taxes Receivable - M&O Levy	15,315	11,777	Accrued PTO	884,478	763,093
- EMS Levy	178,530	159,405	Payroll Taxes & Benefits Payable	(9,257)	(91,262)
Other Assets	745,767	2,005,510	Accrued Interest Payable	54,428	27,214
Fotal Current Assets	16,773,201	15,882,594	Current Long Term Debt	741,721	746,195
			Current OPEB Liability	939,946	861,196
			Short Term Lease	33,406	33,406
Assets Limited as to Use			Settlement Payable	741,000	741,000
Cash and Cash Equivalents					
Funded Depreciation	1,090,789	1,314,457	Total Current Liabilities	4,239,061	4,104,448
CVB Memorial Fund	1,274	1,273			. , -
UTGO Bond Payable Fund	378,163	70,467			
LTGO Bond Payable Fund	176,336	265,317	Long Term Liabilities		
Investment Memorial Fund	128,108	124,539	Notes Payable	207,494	207,493
Settlement Account	167,782	163,108	Covid SHIP Funding	-	-
Paycheck Protection Loan Proceeds	-	-	PPP Note Payable	-	-
Cash - EMS	93,773	1,160,753	CARES Act Funds Reserve	-	-
	2,036,224	3,099,915	UTGO Bond Payable	5,021,000	5,021,000
Taxes Receivable - Construction Bond Levy	22,673	11,494	LTGO Bond Payable	4,440,000	4,440,000
, Fotal Assets Limited as to Use	2,058,897	3,111,409	Deferred Revenue/Bond Premium	85,832	89,106
	2,000,007	0,111,100	Long Term OPEB/Pension Liability	2,969,594	2,969,594
Property, Plant and Equipment			Long Term ROU Leases	41,852	41,852
Land	522,015	522,015	Total Long Term Liabilities	12,765,770	12,769,045
Land Improvements	1,392,089	1,392,089		12,705,770	12,703,043
Buildings & Improvements	10,502,549	10,502,549	Total Liabilities	17,004,832	16,873,493
Fixed Equip - Hospital	8,759,776	8,747,554	Total Liabilities	17,004,652	10,075,495
Major Movable Equipment Hospital	7,821,847	7,829,280			
Construction in Progress	299,156	17,072	Fund Balance - Prior Years	14,074,683	14,074,683
-					14,074,085
Fotal Property, Plant and Equipment	29,297,432	29,010,559	Fund Balance - Current Year	(1,177,183)	-
Less: Accumulated Depreciation	(20,206,866)	(19,048,438)			
	9,090,566	9,962,121	Total Fund Balance	12,897,500	14,074,683
ROU Leases	400.000	400.000			
ROU Leases	106,054	106,054			
ess Accumulated Amortization	(30,796)	(30,796)			
	75,258	75,258			
Other Assets					
Long Term Pension Assets	730,164	730,164			
Deferred OPEB/Pension Costs	864,166	864,166			
Deferred Bond Costs	310,079	322,464			
FOTAL ASSETS	29,902,332	30,948,176	TOTAL LIABILITIES & FUND BALANCE	29,902,332	30,948,176





#### Cascade Medical

Accounts Receivable Trending Report - 2023

Total Facility	Dec 2020	Dec 2021	Dec 2022	Feb 2023	Mar	Apr	May	Jun	Jul
0 - 30 days	2,902,699	2,437,008	2,660,733						
31-60 days	546,254	863,160	545,432						
61-90 days	547,840	332,252	349,290						
91-180 days	570,339	991,256	1,129,065						
over 180 days	728,885	1,016,613	1,360,992						
Total Balance	5,296,017	5,640,289	6,045,511	6,369,204	6,302,232	6,178,319	6,465,344	6,726,102	7,518,876
Credit bals as % of AR	5.5%	2.5%	6.8%						
% >90 w/o installs	22.0%	33.6%	41.2%						